Orange High School



2025

HSC Assessment Policy and Guidelines




Table of Contents

INTRODUCTION TO HSC ASSESSMENT	4
SECTION I: THE HIGHER SCHOOL CERTIFICATE – AN OVERVIEW	6
SECTION II: SCHOOL BASED ASSESSMENT	7
NESA RULES AND WORK REQUIREMENTS RELATING TO DILIGENCE AND SUSTAINED EFFORT	7
OHS PROCEDURES FOR TEACHING STAFF REGARDING THE ADMINISTRATION OF ASSESSMENT TASKS	
EXPECTATIONS OF STUDENTS REGARDING THE SATISFACTORY COMPLETION OF SCHOOL BASED ASSESSMIT FOLLOWING THE COURSE, WORKING WITH DILIGENCE AND SUSTAINED EFFORT AND ACHIEVING COURSE OUTCOMES	ENT
EXPECTATIONS OF STUDENTS REGARDING HONESTY/SUBMITTING OWN WORK	
EXPECTATIONS OF STUDENTS REGARDING EXAMINATIONS	
PROCEDURES RELATING TO FINAL SCHOOL BASED ASSESSMENT MARKS	17
PROCEDURES RELATED TO THE REVIEW MECHANISMS AND APPEALS FOR SCHOOL BASED ASSESSMENT	18
SECTION III – NESA REQUIREMENTS/REGULATIONS RELATING TO HSC EXTERNAL EXAMINATIONS	20
SUBMITTED WORKS	20
EXAMINATION ATTENDANCE RULES	21
ILLNESS/MISADVENTURE DURING THE HSC EXAMINATION PERIOD	
EQUIPMENT FOR THE EXAMINATIONS	22
EXAMINATION ROOM PROCEDURES	
CONDUCT DURING THE EXAMINATIONS	24
SECTION IV: ADDITIONAL INFORMATION	25
HSC PATHWAYS (ACCUMULATION)	
DISABILITY PROVISIONS	
STAGE 6 LIFE SKILLS ASSESSMENT	
ACCELERATION	
ADVANCED STANDING	
GRANTING OF LEAVE	
REPEATING COURSES	
UNIVERSITY ADMISSION	
STUDENT ENROLMENT AFTER THE COMMENCEMENT OF THE HSC ASSESSMENT PROGRAM	
HSC STUDENTS WHO HAVE NOT MET YEAR 11 REQUIREMENTS	
WHERE IN THE SCHOOL CAN STUDENTS, PARENTS AND STAFF GO FOR ADVICE?	
SECTION V: APPENDICES	
Application for Special Consideration	
Higher School Certificate Assessment Cover Sheet	
Higher School Certificate Non-Completion of Course Determination	
Disability Provisions for Higher School Certificate	
SECTION VI: ASSESSMENT CALENDAR	
School Term Dates	
Examination Dates	
ASSESSMENT CALENDAR TERM 4, 2024	
ASSESSMENT CALENDAR TERM 1, 2025	
ASSESSMENT CALENDAR TERM 3, 2025	
ASSESSIVILIVI CALEINDAN TENIVI S, 2025	59

SECTION VII: SUBJECTS, COURSE COMPONENTS, OUTCOMES ASSESSED AND WEIG	
Agriculture	40
Biology	41
Business Studies	42
Chemistry	43
Community and Family Studies	44
Construction (VET)	45
Dance	46
Drama	47
Earth and Environmental Science	48
Engineering Studies	49
English Studies	50
English Standard	51
English Advanced	52
English Extension 1	53
English Extension 2	54
Exploring Early Childhood	55
Food Technology	56
Geography	57
History Extension	
Hospitality – Food and Beverage – VET	59
Industrial Technology – Metals and Engineering	60
Industrial Technology – Timber and Furniture	
Investigating Science	62
Legal Studies	63
Mathematics Numeracy	64
Mathematics Standard 1	
Mathematics Standard 2	66
Mathematics Advanced	67
Mathematics Extension 1	68
Mathematics Extension 2	69
Modern History	70
Music 1	71
PD/H/PE	72
Physics	73
Science Extension	74
Society and Culture	75
Sport Lifestyle and Recreation Studies	76
Textiles and Design	77
Visual Arts	78
Visual Design	79
SECTION VIII: EVALUATION	80



ORANGE HIGH SCHOOL POLICY FOR ASSESSMENT IN THE HSC COURSE 2024/2025

INTRODUCTION TO HSC ASSESSMENT

Welcome to your final year of schooling for the award of a Higher School Certificate (HSC). Orange High School has a strong history of achievement and high expectations for your continued learning. Knowledge gives us confidence in the information age and as a result, it is important that each of you have a clear understanding of the rules and regulations regarding the Higher School Certificate Assessment.

The information contained in this booklet is designed to be comprehensive yet user friendly. Each year the policies and procedures are reviewed and developed to ensure fair and quality processes are in place. It is important that you read through and understand the rules and requirements, so you are supported to achieve at the highest possible level. Your assessment results will make up 50% of your total HSC marks. All assessment tasks are designed to accurately assess the depth of your understanding of course outcomes against HSC standards. To ensure compliance with NSW Education Standards Authority (NESA) requirements, assessment tasks are also designed to separate students based on their demonstrated competence and understanding of knowledge and skills. Above all, it is important that assessment processes and procedures are fair and transparent. Working together and sticking to the rules will ensure fairness for all.

The rules and information contained in this policy booklet are based on information gained directly from NESA documents including:

- Assessment in a standards-referenced framework a guide to best practice
- 2024 Higher School Certificate Rules and Procedures

In some cases, information has been modified to match the context of Orange High School while other sections have been incorporated into this policy in their original form. Further information is available on NESA Website: Http://educationstandards.nsw.edu.au

The information in this policy booklet is for use by Orange High School Students and their Parents, Class Teachers, Head Teachers and the Senior Executive of Orange High School.

The document is divided into 8 main sections:

Section I: The Higher School Certificate - An Overview

Section II: School Based Assessment

Section III: NESA Requirements/Regulations Relating to HSC External Examinations

Section IV: Additional Information

Section V: Appendices

Section VI: Assessment Calendar

Section VII: Subjects, Course Components, Outcomes Assessed and Weightings

Section VIII: Evaluation

All procedures, rules and expectations relevant to each section are documented in detail. Some of these procedures, rules and expectations relate directly to students, whilst others are for teacher reference and guidance.

School procedures provide certainty, direction and information to assist students, parents and staff to navigate through the HSC, as well as processes to follow when issues arise.

The Orange High School Assessment Committee oversees the Orange High School procedures relating to the HSC. The committee consists of the Principal, Deputy Principals and Head Teacher Administration – Students. Any combination of the five members can meet to approve illness/misadventure appeals, consideration of absence or extensions; to investigate, deliberate, make recommendations and rulings regarding complex or uncertain situations; and to provide clarification.

In all cases, the Principal has the ultimate decision making authority, including the use of her discretion.

If there are any queries about any of the school procedures, rules or expectations contained in this document, please contact one of the Deputy Principals for clarification.

Alison McLennan Principal

SECTION I: THE HIGHER SCHOOL CERTIFICATE – AN OVERVIEW

The Higher School Certificate (HSC) is the highest certification awarded in New South Wales schools. It is achieved by students who satisfactorily complete Years 11 and 12 at secondary school. To be eligible, students must meet HSC Course requirements and sit for the statewide HSC Examinations. The HSC is an internationally recognised credential that provides a strong foundation for students wishing to pursue tertiary qualifications, vocational training or employment.

To gain an HSC, students must have completed a minimum of 12 units of Year 11 courses and 10 units of HSC Courses. All courses in the HSC have a unit value. Most courses are 2 units. Students must satisfactorily complete the Year 11 course (usually studied during Year 11) before they are eligible to commence the corresponding HSC Course (usually studied during Year 12). English is the only compulsory subject for the HSC.

Types of HSC Courses

- ❖ Board Developed Courses: Most courses studied for an HSC are Board Developed Courses. They are set and externally examined by NESA including courses in the areas of English, Mathematics, Science, Technology, Creative Arts, Personal Development, Health and Physical Education, Human Society and its Environment, Languages, and Vocational Education and Training (VET) Curriculum Frameworks. These courses may contribute to the calculation of an Australian Tertiary Admission Rank (ATAR).
- ❖ Board Endorsed Courses: These include courses that are developed by schools, TAFE or universities rather than NESA. They contribute to the HSC but do **not** contribute to the calculation of the ATAR. Examples of Board Endorsed Courses are Sport Lifestyle and Recreation Studies and Work Studies.
- ❖ Vocational Education and Training (VET): There are 14 Industry Curriculum Frameworks (Automotive, Business Services, Construction, Electro Technology, Entertainment Industry, Hospitality, Human Services, Information and Digital Technology, Timber and Furniture Technologies and Metal and Engineering Technologies, Primary Industries, Retail Services Tourism and Events). These courses have been designed to deliver units of competency that are drawn from Industry Training Packages encompassing a range of Board Developed Courses and which allow students to gain Australian Qualifications Framework (AQF) Certificates, usually at Certificate II or III level.

Students may elect to have VET courses included in the calculation of their ATAR, if the HSC Examination is satisfactorily attempted. Students studying VET courses will not be automatically entered into the examination. A student wishing to be entered for the HSC Exam for a VET subject must advise their Class Teacher or the VET coordinator if they are studying the course at a TAFE or other provider. Each of the VET Industry Curriculum Framework courses includes a mandatory component of work placement during which students leave the school and work in a suitable workplace.

Work placement is a mandatory requirement for VET Curriculum Framework courses and some Board Endorsed VET courses. Thirty-five hours of work placement per 120 hours of coursework must be carried out to satisfactorily meet the course requirements. If students do not complete this requirement it means that the course has not been completed. If for any reason a student cannot attend work placement, it is the student's responsibility to notify the workplace supervisor and their teacher and organise to complete the work placement at a mutually agreeable time.

HSC assessment

For most Board Developed Courses, the final HSC mark is determined by a combination of:

- The school-based assessment mark (50%)
- The HSC Exam mark (50%)

SECTION II: SCHOOL BASED ASSESSMENT

For each course, schools prepare and administer an assessment program in accordance with the syllabus. The syllabus identifies the components of the course to be assessed and their weightings. The timing and weighting of tasks are determined by the school within the rules set by NESA.

Assessment tasks are designed to measure knowledge, skills and understanding in relation to a wide range of outcomes. Tasks may include tests, written assignments, practical activities, fieldwork and projects. The details of all HSC assessment tasks, including weighting and due dates are outlined in further detail in this policy.

This section deals with aspects relating to school based assessment, including NESA rules, and Orange High School (OHS) expectations and procedures to deal with situations that arise relating to school based assessment.

The specific topics covered in this section are:

- NESA rules and work requirements relating to diligence and sustained effort
- OHS procedures for teaching staff regarding the Administration of Assessment Tasks
- Expectations of students regarding the satisfactory completion of school based assessment following the course, working with diligence and sustained effort and achieving course outcomes
- Expectations of students regarding honesty and the submission of "All My Own Work"
- Expectations of students regarding Examinations
- Procedures relating to final school based assessment marks
- Procedures related to the review mechanisms and appeals for school based assessment

NESA RULES AND WORK REQUIREMENTS RELATING TO DILIGENCE AND SUSTAINED EFFORT

The satisfactory completion of all courses in the HSC requires the Principal to have sufficient evidence that the student has:

- a. followed the course developed or endorsed by NESA; and
- b. applied themselves with diligence and sustained effort to the set tasks and experiences provided in the course by the school **and**
- c. achieved some or all of the course outcomes.

The satisfactory completion of all courses in the HSC (as outlined above) has two major components:

Completion of all Course work: This includes class work, class tests, essays, set tasks in class, assignments and regular homework. Although course work may not be considered as a formal assessment, it has a critical part in determining whether a student has met NESA criteria for course completion mentioned above.

Completion of Assessment Tasks: These are clearly identified tasks that must be completed in each course. The tasks for each course are identified in this Assessment Tasks and Schedule booklet and contribute to the final assessment mark for each course. For courses where school assessment marks are submitted, students must make a genuine attempt at assessment tasks that total **more than 50%** of the available school assessment marks for that course, otherwise, they have not met the requirements of that course.

If the Principal determines that a student is in danger of not meeting the above course completion, they will be given a written warning in sufficient time to correct any problems regarding the satisfactory completion of course requirements. If the Principal determines that a student has not met the above criteria for satisfactory completion of a course, the school will inform both, the student in writing, and NESA.

Students have the right to appeal to the school against such determinations using school developed proformas and processes. If unsuccessful, they may appeal to NESA.

If a student does not satisfactorily complete a course, they will receive no results in that course, and the course will not count towards their pattern of study for the award of a Higher School Certificate.

Completion of HSC: All My Own Work Program

All students are required to have satisfactorily completed HSC: All My Own Work or its equivalent before any Year 11 or HSC Course entries can be submitted. Students entered only for Stage 6 Life Skills courses are exempt from this requirement.

OHS Procedure for completion of All My Own Work

In Term 4 of Year 10, students will complete the All My Own Work program in preparation for the Year 11 Course. This will be overseen by the Teacher Librarian. Students who have not completed All My Own Work upon commencement of Year 11 or upon arrival at OHS will be required to complete All My Own Work within a negotiated time frame.

OHS PROCEDURES FOR TEACHING STAFF REGARDING THE ADMINISTRATION OF ASSESSMENT TASKS

OHS Procedures relating to the number and types of assessment tasks to be used for each course

A balance is required between obtaining sufficient information and not over assessing. There are four formal assessment tasks in Year 12, (including the Trial HSC) for 2 unit courses and two to three tasks for one unit courses are considered sufficient to adequately assess the components of most courses. The assessment tasks used should be appropriate to the outcomes and components of the course being assessed. Tasks need to be set at an appropriate level of difficulty that allows the full range of marks to be available. The syllabus guides in relation to the types of tasks that are suitable.

The **Faculty Head Teacher** is responsible for ensuring these guidelines are followed.

The Year 11 Deputy Principal checks assessment schedules against subject specific requirements prior to publishing the policy.

OHS Procedures relating to Informing students in writing of their assessment schedules

Copies of this policy are provided to all HSC students who sign to acknowledge they have received the booklet. **The Year 12 Advisor** manages this process. An HSC information evening for parents and students is held in Week One of Term Four, where the policy is distributed to students. **The Year 12 Deputy Principal** coordinates this evening.

OHS Procedures relating to planning the scheduling of tasks in a coordinated way

The **Year 12 Deputy Principal** oversees the coordination between subject areas so that students do not have too many assessment tasks scheduled close together. In most cases a maximum of two subject lines per week will be assessed. There may be occasional exceptions to this, where it is not possible to limit assessment items to a maximum of two.

Class Teachers are required to follow the Assessment Schedule for their subject ensuring that outcomes listed in the schedule are assessed as per the task information and that the task is submitted on the scheduled week.

OHS Procedures relating to changes of due date for assessment tasks

In rare and unforeseen circumstances, where the date of submission of an assessment task must be changed, the **Faculty Head Teacher** must gain approval from the relevant **Deputy Principal** using the relevant form (See Appendix 1- Forms). If approval to seek a change of date is granted, the **Faculty Head Teacher** will inform the class in writing of any change using the form "Notification for Change of Date of an Assessment Task." For the change of date to be approved students will be asked to sign that they acknowledge the new due date and any concerns can be addressed. A minimum of two weeks notice will be given in writing if the date of a task is to be varied.

OHS Procedures relating to providing adequate notice for tasks

In addition to the schedule of dates for assessment tasks, there must be provision for adequate notice of the precise timing of each assessment task. Class Teachers must give students at least TWO WEEKS written notice for each assessment task, advising the due date, type of task, precise timing of task, weighting of the task, assessment criteria and outcomes being assessed. The Faculty Head Teacher is responsible for ensuring this occurs. Students are required to sign and date, acknowledging they have received the task notification.

When providing notice of assessment tasks, students are informed of:

- 1. the scope of each assessment task
- 2. the weighting of the task (e.g. 10%)
- 3. the form the assessment task will take
- 4. the proposed timing and duration of the task
- 5. the outcomes being assessed
- 6. the marking guidelines or criteria

OHS Procedures relating to providing notice of assessment tasks when students are absent from school when assessment information is given out

It is ultimately the responsibility of **the student** to catch up on any missed work due to absence. This includes cases where assessment information is given out. Students are advised to check the OHS website regularly where assessment tasks are also placed as well as their Google Classroom and school email.

The Class Teacher may assist the student by checking assessment sign out sheets in the lessons following the handing out of the task notification, to ensure all students have the assessment information. If a student receives their assessment information within 2 weeks of the due date, they may be able to follow the processes for extension or illness/misadventure.

OHS Procedures relating to occasions when estimates are given or substitute tasks administered

If a student fails to complete an assessment task specified in the assessment program, the student should follow the illness/misadventure or consideration of absence process. If the Assessment Committee considers the student to have a valid reason (for example illness or endorsed leave), an extension of time may be granted or a mark may be awarded based on a substitute task or in exceptional circumstances an estimate mark may be given.

If granting an extension of time is not possible, administering a substitute task is preferable to providing an estimate mark. Only the Principal will have this discretion and students should be aware that the estimate will be such that it will not change their current rank or gaps in relation to other students in the cohort.

OHS Procedures relating to Invalid tasks/parts of tasks or non-discriminating tasks

In exceptional circumstances where tasks do not function as required, or where there are problems in their administration, a suitable approach to maintain the overall component weightings will be determined by the Assessment Committee in consultation with the Faculty Head Teacher. Such approaches may adjust within the mandatory weightings and components of the syllabus, adding an additional task (with sufficient notice). In extreme cases, an invalid task may need to be discarded completely, or a replacement task may be organised.

OHS Procedures relating to situations when more than one class is undertaking the same courseMultiple HSC classes, whether on the same line (e.g., English) or different lines (e.g., Biology) will follow common assessment programs with common tasks, conditions and marking procedures at common times wherever possible.

OHS Procedures relating to the recording of assessment marks

In addition to maintaining their own records, **Class Teachers**, use Sentral Markbook to record marks for individual assessment tasks. Raw marks should be entered immediately upon marking the assessment task. The **Faculty Head Teacher** is responsible for ensuring that the Sentral Markbook for each subject is set up accurately within deadlines.

OHS Procedures relating to the awarding of marks for an assessment task

It is important to ensure that marks earned on individual tasks adequately reflect the differences in student performance. To achieve this, marking guidelines need to use the full range of marks available for the task. Students will be awarded marks commensurate with the quality of their response in relation to the marking guidelines. The marking guidelines for assessment tasks should enable **Class Teachers** to reward work that shows more complex development and higher order achievement with higher marks. At the same time, students whose work demonstrates only a basic level of achievement should receive relatively low marks.

OHS Procedures relating to teacher feedback to students on their performance

Students should receive meaningful feedback which gives an indication of their performance relative to the outcomes being assessed and their general progress in all aspects of their course work. This may be in the form of marks, grades and/or written comments. The feedback given for learning activities that do not contribute to the final HSC assessment mark should assist students in their preparation for tasks that are part of the HSC. Feedback on assessment tasks may be informed by the performance band descriptions and should be provided to students in a timely manner, recognising strengths and areas for improvement. To maximise the benefit for students, an assessment task should be marked by the **Class Teacher** and feedback to students finalised within two weeks of submission unless exceptional circumstances exist.

OHS Procedures relating to providing feedback to students in relation to the HSC standards

When giving feedback to students on their performance on assessment tasks, **Class Teachers** can work through with their students some of the materials in the HSC standards packages, to identify questions that are related to the assessment topic from past HSC Examinations, discuss answer requirements and marking guidelines and view the responses of a number of students which represent different levels of achievement. By working through these responses the teacher can highlight the important features of the responses, including their strengths and any shortcomings.

OHS Procedures relating to reconciling assessment marks with the descriptions in the performance bands

When providing feedback to students, **Class Teachers** may use the wording of outcomes and band descriptors, where appropriate. This should not be communicated or interpreted as a direct correlation to a particular band at HSC level.

OHS Procedures to ensure marks accurately reflect relative differences in achievement between students within the group

Marking guidelines should indicate the marks to be awarded for different levels of achievement in each task, using the full range of marks. They should be clearly linked to course outcomes. Standards packages provide examples of different standards of performance and can assist teachers in developing marking guidelines that will appropriately reward students.

In some cases, double or panel marking of tasks may be appropriate. When a task, or part of a task, is to be marked once only, consistency may be improved if one person marks the task for the entire candidature.

Assessment tasks at Orange High School will be set and marked to the standards as published by NESA. Raw marks linked to NESA standards are used when recording assessment marks.

OHS Procedures relating to assessment tasks in separate class groups for the same course

All HSC Assessment tasks are developed with clear, consistent rubrics and marking criteria. In cases where multiple teachers mark the same task across separate class groups, it is the responsibility of the Faculty Head Teacher to ensure that there is a shared understanding of marking guidelines between Class Teachers, thereby ensuring consistency.

The features of quality assessment tasks

The following checklist can assist teachers to ensure that the tasks they design promote student learning as well as obtaining accurate measures of student achievement.

Assessment tasks should:

- focus on outcomes
- give students the opportunity to demonstrate what they know and can do and assist their learning
- be valid and reliable, measuring what the task purports to assess, and providing accurate information on each student's achievement
- allow for discrimination between the performances of individual students.

The effective marking of assessment tasks requires consistent application of marking guidelines:

- marking guidelines or criteria that provide clear descriptions of the quality of response required to receive each mark
- a mark range that allows for discrimination between the performances of individual students
- a shared understanding of the demands of the tasks among the teachers responsible for the marking.

Feedback and reporting on student progress and achievement should be:

- meaningful and constructive, designed to assist students to improve their performance
- linked to the specific outcomes and marking criteria addressed by the task
- provided in a timely manner.

Marks for individual assessment tasks and records of competency should be:

- recorded by the teacher responsible for marking the task
- checked to ensure any marks for various parts of a task have been correctly totalled
- entered into SENTRAL Markbook for all tasks for all students in the course
- maintained in a secure and safe location.

EXPECTATIONS OF STUDENTS REGARDING THE SATISFACTORY COMPLETION OF SCHOOL BASED ASSESSMENT FOLLOWING THE COURSE, WORKING WITH DILIGENCE AND SUSTAINED EFFORT AND ACHIEVING COURSE OUTCOMES

Students are expected to attempt *all* work. Failure to work with due diligence and sustained effort and/or failure to make a genuine attempt at work could result in the award of an 'N' (non-completion) Determination.

Students must:

- participate in all learning experiences, including classwork, homework, non-assessable items of work and assessment tasks
- provide documentation to explain legitimate absences
- attend regularly
- if absent from a lesson(s) actively pursue and catch up on any work that was missed and check whether any assessment tasks have been issued
- submit assessment tasks by the due date, to an acceptable standard, and in an appropriate format. (The specific date and time for the submission of the task will be provided with the formal written notification of the task at least two weeks prior to the due date.)
- make a serious attempt at the work
- present their own work
- acknowledge all sources of information used
- complete the appropriate paperwork to acknowledge that the Assessment Task has been received.

OHS Procedures relating to the submission of assessment tasks

To ensure fairness for all, please note that any students submitting a task and NOT attending school the day of submission, will be required to provide documentation confirming a medical reason for non-attendance. Otherwise, the submitted task may be given a zero.

Students are expected to make a serious attempt and submit all assessment items on the due date and time specified on the notification.

If students are granted an extension for an assessment task, it must be submitted to the Faculty Head Teacher on the new due date.

It is the responsibility of **the student** to ensure that all assessment tasks are submitted on time and in the correct format for marking.

Unforeseen Circumstances: In the event of unforeseen circumstances occurring on the morning that a task is due to be submitted, the student or immediate relative is required to notify the Class Teacher at school as soon as possible.

Computer Failures: Technical failures related to computing equipment **do not** constitute sufficient grounds for not submitting an assessment task on time, and extensions will not be granted in these instances. Students are expected to follow responsible practices in relation to the use of technologies, including the maintenance of reliable and up to date back up copies on the Cloud, allowing sufficient time to deal with potential technical failures and the retention of printed back-up copies.

OHS Procedures relating to occasions when zero marks are awarded The following (in any course), will result in a zero mark and an 'N' (non-completion) determination warning letter:

- Failure to complete or submit assessment tasks on time (on the due date) without a valid reason and supporting evidence
- Not being present for an assessment task without a valid reason and accompanying evidence
- Not making, what the teacher marking the assessment task considers to be, a genuine or serious attempt to complete an assessment
- Serious malpractice.

Students who make a non-serious attempt will be required to re-submit or complete the task to a standard that meets the course outcomes as required by NESA. Refer to procedures below regarding non-serious attempts.

OHS Procedures for advising students in writing when they are in danger of not meeting the assessment requirements in a course (N award determination warning letters)

Students must make a genuine attempt at assessment tasks that, combined, contribute more than 50% of the total weightings of tasks. Failure to meet this requirement may lead to an N determination in that subject.

In instances where students have failed to complete or submit an assessment task, or they have not made a serious attempt, an 'N' (non-completion) determination warning letter will be sent to their home, requiring **the student** to rectify the situation by submitting the task. If the task is submitted later the student will be deemed to have met the terms and requirements of the task, however, the zero mark will still apply.

The **Class Teacher** is required to enter a "new incident" in the "N award" section of Sentral Wellbeing within 3 days of marking the class task.

Original task not submitted after N award letter sent

If after the new date for submission, a student has still not submitted the assessment task, a second "new incident" in the "N award" section of Sentral should be created by the **Class Teacher**. A second letter should be sent. No further letters will be required to be sent for that particular task, whether it is submitted or not.

Multiple N awards

Twice a term, **Deputy Principals and the Head Teacher Administration (Students)** will identify those students with multiple N award determination warning letters and communicate with the student and parent to discuss a formal learning plan to rectify the situation.

Attendance

While NESA does not stipulate attendance requirements, significant absence has a negative impact on a student's ability to meet the course completion criteria. Twice a term, **Deputy Principals and the Head Teacher Administration (Students)** will identify those students with significant attendance concerns. Year Advisors will ring after 3 consecutive days absent.

OHS Procedures for application for Illness/Misadventure

If a student is unable to complete or submit an assessment task on time, or they feel that their performance in a task has been affected by factors outside their control e.g. illness or accident, they may apply for Illness/Misadventure. Students must formally apply by completing the Illness/Misadventure Form. Misadventure refers to any valid reason immediately before or during a task, other than illness, for not completing, submitting or being present for an assessment task. Whether an event will be considered a valid misadventure, warranting consideration, will depend on the circumstances of the event and the independent documentary evidence that is handed in to support the misadventure claim.

Students who feel they have a **valid** reason for not submitting a task on time should follow the procedures as set out below. **The student** is responsible to pursue the illness/misadventure, extension or consideration of the absence process. There is no onus on the Class Teacher to instigate this process. In the case of illness, a medical certificate or other appropriate supporting documentation must accompany an application form.

- **Step 1: The student** collects or prints out the relevant application form (see appendix –forms) within two school days of the student's return to school. (Form available on the OHS Website) or collect forms from the Deputy Principal. If after that time, then Illness/Misadventure procedures cannot be attempted.
- **Step 2: The student** must fully complete the Illness/Misadventure form attaching any relevant documentation, ensuring that parents/guardians have signed the form.
- **Step 3: The student** submits the completed form to the **Faculty Head Teacher** and requests their recommendation.
- **Step 4:** The **Faculty Head Teacher** will consider the circumstances of the application, make a recommendation and hand the form back to the student.
- **Step 5: The student** will hand the completed form to the relevant **Deputy Principal**, who may consult other members of the Assessment Committee before approving or rejecting the application.
- **Step 6:** The **Deputy Principal** will notify the student and the faculty Head Teacher of the result of the outcome of the Illness/Misadventure as soon as possible and SASS staff will upload the form to Sentral. If the consideration of the Illness/Misadventure application is upheld the student will complete the set task or an alternate task as soon as can be arranged by the **Class Teacher**, preferably on the next school day.

Any substitute task should:

- be based on the same components or outcomes as the original task
- test or measure the same knowledge or skills as the original task
- as far as possible, be of comparable standard to the original task
- be assessed in the same manner as the original task or, in exceptional circumstances, an estimate will be used based on "like tasks" with the Principal's approval, or the school will use a mark based on a substitute task. Invalid reasons for illness/ misadventure will result in a mark of zero '0' for that task.

OHS Procedures for application for consideration of Absence or Extension

Students who cannot submit an assessment task on or by the due date, for reasons beyond their control, can make a written application for an extension of time to complete the task, at least two days prior to the due date, on the Extension Application form or Consideration of Absence form (Form available on the OHS Website). Notice of foreseeable absences must be brought to the attention of the Class Teacher and subject Head Teacher by **the student** as soon as possible.

In general, activities such as work placement, sporting commitments, excursions, etc. do not provide grounds for extensions unless exceptional circumstances exist. There is an expectation that students are organised and it is their responsibility to ensure that deadlines are met. This may involve submitting a task before the due date if the student has knowledge that they will be away on the due date of submission.

Students are permitted to submit tasks prior to the due date in these and other situations as long as the Class Teacher agrees. It is the student's responsibility to plan around foreseeable absences.

It is important to note that:

Students are responsible to pursue the illness/misadventure, extension or consideration of the absence process. There is no onus on the Class Teacher to instigate this process. In the case of illness, a medical certificate or other appropriate supporting documentation must accompany an application form.

Work submitted late without an application for illness/misadventure will receive a zero '0'; and a 'N' Warning letter will be sent to the student's home address and a record will be kept at a centralised place at school.

Students who feel they have a **valid** reason for not submitting a task on time should follow the procedures as set out below:

- **Step 1: The student** collects the relevant application form from the OHS Website or Deputy Principal.
- **Step 2: The student** must fully complete the Extension Application or Consideration of Absence form attaching any relevant documentation, ensuring that parents/guardians have signed the form.
- **Step 3: The student** submits the completed form to the subject Head Teacher at least **two days prior** to the due date of the task.
- Step 4: The Faculty Head Teacher will make a recommendation and hand the form back to the student.
- **Step 5: The student** will hand the completed form to the Deputy Principal, who may consult the assessment committee before approving or rejecting the application.
- **Step 6: The Deputy Principal** will notify the student and the **Faculty Head Teacher** of the result as soon as possible.

If the consideration of Absence or Extension application is upheld the student will complete the set task or an alternate task as soon as can be arranged by the **Class Teacher**, preferably on the next school day.

Any substitute task should:

- be based on the same components or outcomes as the original task
- test or measure the same knowledge or skills as the original task
- as far as possible, be of comparable standard to the original task
- be assessed in the same manner as the original task or, in exceptional circumstances, an estimate will be used based on assessment evidence with the Principal's approval, or the school will use a mark based on a substitute task. Invalid reasons for absence or extension will result in a mark of zero '0' for that task.

OHS Procedures for students who have prolonged absences

Following negotiations with the Deputy Principal and associated supporting evidence, in exceptional circumstances it may be possible, for students who are absent with leave during the conduct of a scheduled assessment task to complete the task or substitute task under supervised conditions while they are absent.

The student should make contact with the relevant Faculty Head Teacher or the relevant Deputy Principal to discuss this prior to the task wherever possible.

EXPECTATIONS OF STUDENTS REGARDING HONESTY/SUBMITTING OWN WORK

The following standard sets out NESA requirements concerning students submitting their own work in HSC assessment. Candidates for the Higher School Certificate, as well as their teachers and others who may guide them, are required to comply with the standard.

The honesty of **students** in completing assessment tasks, examinations and submitted works, and of teachers and others in guiding students, underpins the integrity of the Higher School Certificate. Throughout the assessment process, the highest level of honesty is required.

Each student's mark will be determined by the quality of the work produced by the student only. To demonstrate honesty, any component of a student's work that has been written, created or developed by others must be acknowledged in accordance with NESA's subject specific documentation. Use or inclusion of material from other sources, such as books, journals and electronic sources, including the internet, must be acknowledged. General teaching and learning do not require formal acknowledgment.

What constitutes malpractice?

All work presented in assessment tasks and HSC Examinations (including submitted works and practical examinations) must be the student's own work or it must be acknowledged appropriately. Malpractice, including plagiarism, could lead to you receiving zero marks for the task or examination, and will jeopardise your HSC results.

Malpractice is any activity undertaken by a student that allows them to gain an unfair advantage over others. It includes, but is not limited to:

- copying someone else's work in part or in whole, and presenting it as their own
- using material directly from books, journals, CDs or the internet without reference to the source
- building on the ideas of another person without reference to the source
- buying, stealing or borrowing another person's work and presenting it as their own
- submitting work to which another person such as a parent, coach or subject expert has contributed substantially
- using words, ideas, designs or the workmanship of others in practical and performance tasks without appropriate acknowledgment
- paying someone to write or prepare material
- breaching school examination rules
- using non-approved aides during an assessment task
- contriving false explanations to explain work not handed in by the due date
- assisting another student to engage in malpractice.

Malpractice in any form, including plagiarism, is unacceptable. NESA treats allegations of malpractice very seriously and detected malpractice will limit a student's marks and jeopardise their HSC. Should malpractice be suspected, students will be required to demonstrate that all unacknowledged work is entirely their own. Serious and deliberate acts of malpractice amount to corrupt conduct and, where appropriate, NESA will report matters to the Independent Commission Against Corruption.

OHS Processes for dealing with malpractice

Issues of alleged academic malpractice will be referred to the Assessment Committee for deliberation. Documentation or evidence must be presented by the Head Teacher and **reporting teacher(s)** to support the claim.

An award of 'zero' marks will be issued if a student is deemed to have gained an unfair advantage in an assessment task. The Assessment Committee will determine what, if any further penalties appropriate to the seriousness of the offence will apply.

In the case of suspected plagiarism, the **student** will be required to provide evidence that all unacknowledged work is entirely their own. Such evidence might include, but is not limited to, the student:

- providing evidence of and explaining the process of their work, which might include diaries, journals or notes, working plans or sketches, and progressive drafts to show the development of their ideas
- answering questions regarding the assessment task, examination or submitted work under investigation, to demonstrate their knowledge, understanding and skills.

Strategies to ensure the authenticity of student responses to tasks completed partially or wholly outside of class time

Class Teachers should incorporate strategies to ensure the authenticity of responses and minimise the chances of malpractice.

The following suggestions could be incorporated into the administration of assessment tasks:

- thoroughly briefing all students in relation to the requirements of each task
- allocating class time to the planning of a response to a task
- requiring that students maintain a process diary or journal to show how their response or project or work was developed
- checkpoints: asking students to submit part of the task at critical points in its development
- having students submit their original drafts in addition to their final work
- incorporating student oral presentations on the progress of their work
- communicating clearly to students the extent of teacher, or other expert or outside, involvement permitted in the development of the work.

When group tasks are required for internal assessment, the school should ensure that:

- they are designed to assess the contribution of individual group members
- they allow each student's understanding of the process to be demonstrated
- the group agrees on procedures for how the task will be developed.

EXPECTATIONS OF STUDENTS REGARDING EXAMINATIONS

These expectations apply before, during and after the examination until all students have left.

Students must:

- behave in a safe and respectful way to all supervisors and other students.
- follow the supervisors' instructions at all times
- remain silent throughout the examination
- raise their hand if the student wishes to ask a question during an examination and wait for a teacher to respond
- remain in their seat unless permission to move is granted by a teacher
- only use approved aides
- complete their own work. Copying someone else's work in part or in whole and presenting it as their own will result in an award of zero marks.

Students must not:

- take a mobile phone or programmable watch or device into the examination room
- take any electronic device, including a digital media player or electronic tablet, into the examination room, unless approved by NESA
- communicate or attempt to communicate with any other person, except the supervising teacher during an examination. The penalty for communication or attempted communication may result in the loss of all marks for an examination
- borrow equipment from any person during an examination
- behave in any way likely to disturb the work of any other student or upset the conduct of the examination
- take into the examination room, or refer to during the examination, any books or notes, (including writing on their body), the examination timetable, any paper, or any equipment other than the equipment listed in the examination timetable
- eat in the examination room, except as approved by the Presiding Officer, e.g. for diabetic students
- take any writing booklets or question papers, whether used or not, from the examination room.

Breaches of these rules may result in zero marks and/or other penalties as determined by the assessment committee.

PROCEDURES RELATING TO FINAL SCHOOL BASED ASSESSMENT MARKS

At the conclusion of the HSC assessment program, a school based assessment mark will be submitted to NESA for each student and each course studied based on performance in assessment tasks. The assessment mark submitted by the school is adjusted (moderated) by NESA to produce the assessment mark that appears on a student's Record of School Achievement or results notice. The purpose of moderation is to place the assessment marks awarded by all schools in each course on the same scale. The school group's assessment marks are adjusted based on the performance of the group in the HSC Examination. The rank order and relative gaps of students as submitted by the school is not changed.

OHS Procedures for calculating final assessment to ensure that the marks from individual tasks can be aggregated validly

The Class Teacher under the supervision of the Head Teacher is responsible for calculating the final school-based assessment marks. The final assessment marks for a course should be reached by the simple aggregation of raw marks awarded and weightings for each assessment task. Provided tasks are set and marked accurately this should ensure that the final rank order and relative differences accurately reflect the achievements of the students against NESA Standards.

OHS Procedures related to the level of discrimination that should be used when teachers apply standards

Provided the marking guidelines have been well constructed to enable the full range of marks to be awarded for each task, where appropriate, it is likely that for most groups the final assessment marks will show sufficient discrimination between the achievements of the students.

Students' performances in the HSC and their moderated assessment marks are used in the calculation of the students' ATAR. Their examination marks and school raw assessment marks after the statistical moderation is applied to the assessments (that is, before the alignment to the performance scales) are re-scaled by the Universities Admission Centre to create the ATAR rank used in the selection of students for tertiary courses.

OHS Procedures for communicating student assessment rank progress to students

Student's cumulative ranks will be communicated in the Mid-Course and End of Course School Reports. **Class Teachers** should **not** reveal actual total assessment marks to students.

OHS Procedures for the distribution of the Assessment Rank Order Advice to each student at the end of the HSC Examinations

Class Teachers MUST NEVER reveal actual total assessment marks to students.

If **students** wish to know their Assessment Rank order, they may access their final rank in each course by using the *Students Online* service or accessing their Assessment Rank Order Notice after their last HSC Examination from the **Deputy Principal** within the period of time for appeals. Assessment Rank Order Lists are provided for the information of the Principal and staff only.

OHS Procedures for providing assessment marks for students who transfer into the school after the commencement of the HSC Course

For students who transfer into a school after 30 June in the year of the Higher School Certificate examination, the previous school is to provide assessment marks to NESA and students will be ranked with their previous school cohort.

In the case of VET curriculum framework courses for the Higher School Certificate, students who have achieved units of competency through study or experience are not required to be reassessed for recognition of those units of competency. However, a qualified assessor from an RTO must have assessed such competencies.

PROCEDURES RELATED TO THE REVIEW MECHANISMS AND APPEALS FOR SCHOOL BASED ASSESSMENT

OHS Procedures related to School reviews

Disputes typically arise over marks awarded, the administration of the task, or whether the task conforms to the school's HSC Assessment Policy.

Schools can minimise the possibility of disputes arising by:

- providing clear instructions and expectations for each task
- providing clear criteria for marking
- using a range of marking strategies, such as common or consensus marking of tasks
- checking that each task conforms with the assessment program.

In instances where disputes cannot be resolved by the **Class Teacher**, **Faculty Head Teacher** or relevant Deputy Principal, a school based review can be held at the request of a **student**. If a student wishes to apply for a review, it must be undertaken by the date specified by NESA. The Review will be undertaken by the assessment committee. The relevant **Deputy Principal** will advise the student, parent, Class Teacher and Faculty Head Teacher of all outcomes of any review. The relevant Deputy Principal will advise NESA of any changes to assessment marks. (Applications requesting a school review must be made on the appropriate form available from the Deputy Principal).

Review of the Administration of an Assessment Task

Principals have made provision for a student to have the administration of an Assessment Task reviewed, within five school days after the Assessment Task has taken place. Marks or grades awarded, will not be subject to review as part of this process.

Assessment rank appeals

After the final HSC Examination, students can obtain their rank order for assessment in each course via Students Online. If a **student** feels that their placement in any course is not correct, they should talk to their **Class Teacher** immediately. If a student is still not satisfied that the ranking is correct, they may apply to their Principal for a review.

In the event of a student requesting an administrative review, this will be conducted by the assessment committee. Reviews are limited to the assessment process.

The only matters that the school will consider are whether or not:

- the weightings specified by the school in its assessment program conform with NESA's requirements as detailed in the relevant syllabus
- the procedures used by the school for determining the final assessment mark comply with its stated assessment program
- computational or other clerical errors have been made in the determination of the assessment mark.

OHS Procedures related to appeals to the NSW Education Standards Authority

If a student is dissatisfied with the outcome of the school review, they may appeal to NESA.

In such circumstances a **student** would advise the Principal that they would like to appeal.

Students cannot appeal to NESA against the marks awarded for individual assessment tasks. NESA will consider only whether:

- the school review process was adequate for determining items
- the conduct of the review was proper in all respects.

NESA will not revise the assessment marks or rank order. If the appeal is upheld, NESA will direct the school to carry out a further review. Further details about reviews and appeals are on the assessment appeal form, which can be obtained from the school. Appeals to NESA must be lodged at the school by the date on the form. No extension will be considered.

SECTION III – NESA REQUIREMENTS/REGULATIONS RELATING TO HSC EXTERNAL EXAMINATIONS

The HSC Examination mark for Board Developed Courses is based on the student's performance in the external HSC Examination. The examination may involve more than one component, such as a written examination, a submitted work or a practical examination. There is no external HSC Examination for Board Endorsed Courses.

This section examines the external examination rules and regulations relating to the following:

- Submitted works
- Examination dates and times
- Examination attendance rules
- Illness/misadventure during the HSC Examination period
- Equipment for the examinations
- Examination room procedures
- Conduct during the examinations

SUBMITTED WORKS

The following courses require students to undertake practical examinations or to submit works as part of the HSC Examination: Design and Technology, Drama, Industrial Technology, Languages (except classical languages and Background Speakers courses), Music (all courses), Society and Culture, Visual Arts.

Students should refer to the assessment and examination materials for each course they are studying for specifications and other requirements relating to performances and submitted works. Performances and works that do not comply with the requirements may be penalised.

Students are required to certify that any submitted work is their own, and that any words, ideas, designs or workmanship of others have been acknowledged appropriately. The **Class Teacher** will monitor all submitted works through their development and is expected to keep records of individual student progress as per NESA requirements specific to each subject. **Class Teachers** and **Principals** must certify that the work has been done under the teacher's supervision, was the student's own work consistent with earlier drafts and other examples of the student's work and was completed by the due date. If school staff cannot certify the work, the student may be awarded zero marks, or they may receive reduced marks. Students who are planning a work that will need to be worked on at home must obtain their teacher's permission first and procedures will be put in place to ensure appropriate monitoring can occur or, if this is not possible, the project may need to be changed.

Students who are repeating a course where a submitted work is required cannot submit any work entered and marked for the HSC in a previous year without the special permission of NESA. If a major work was developed for a previous HSC Examination but not submitted, it may only be submitted in the current course with the approval of the assessment committee.

A submitted work developed for one course may not be used either in full or in part for assessment in any other course.

All submitted works (other than those submitted electronically) will be returned after marking. Some works will be retained until the following year. While every care will be taken with them, NESA accepts no responsibility for loss or damage to such works. It is the student's responsibility to arrange any insurance. The **Class Teacher** will provide advice regarding the packing of submitted works. Students intending to submit works in print or electronic format should keep copies.

The Languages oral examinations and the practical examinations for Music and Drama are held earlier than the written examinations and may be held at different locations. Advice about this will be sent to your school and will be available on Students Online. The Languages oral examinations and the practical examinations are held during Term 3, and submitted works are to be completed during Term 3. Students are advised to check the NESA website for precise dates.

EXAMINATION DATES AND TIMES

NESA publishes the examination timetable on its website in Term 2 and students can access their personalised HSC timetable via Students Online. It is your responsibility to obtain a timetable and read it carefully.

If a student misses an examination simply because they have misread the timetable, **the student** must contact their Principal immediately. Illness/misadventure appeals on these grounds will **not** be upheld and an examination mark of zero will be given. However, except in the case of courses for which there is no assessment mark, the student may still be eligible to receive a result in the course.

On the day of the first English examination, students must be at the examination location at least 30 minutes before the start of the examination. For all other papers, students must be at the examination location at least 10 minutes before the start of each examination.

If a student arrives more than one hour after the commencement of the examination, they will be admitted to the examination room, but will need to satisfy NESA that their responses should be accepted for marking.

EXAMINATION ATTENDANCE RULES

Students must sit for their examinations at the Centre they have been allocated (Orange High School). If a student is unable to get to their examination centre because of unusual circumstances such as floods, **the student**, if possible, should contact the Deputy Principal. In some cases, the student may be advised to go to an alternative centre.

Students can only sit for examinations in the courses for which they have entered. Students are not permitted to change courses or add courses during the examinations. Students must sit for all examinations for which they have entered, unless prevented by illness or misadventure.

A student who has entered for an Extension course (other than Mathematics Extension 2) and fails to sit for the examination in the related 2 unit course, will not receive a result in either course unless an appeal is submitted and upheld by NESA.

If Mathematics Extension 2 candidates fail to sit for the related Extension 1 examination, they will not receive a result in the Extension 2 course unless an appeal is submitted and upheld by NESA.

ILLNESS/MISADVENTURE DURING THE HSC EXAMINATION PERIOD

If a student cannot attend an examination because of illness or misadventure, **the student** should notify the Deputy Principal immediately.

If illness or misadventure occurs before the examination and the student is still able to attend, they should notify the Presiding Officer when entering the examination. Students must notify the Presiding Officer at any examination session, where their performance has been affected by illness or misadventure, or if a problem occurs during an examination.

OHS Processes related to illness/misadventure during HSC Examinations

If illness or misadventure prevents a student from attending an examination or affects their performance in the examination, it is their right and responsibility to lodge an illness/misadventure appeal. Appeal forms and Higher School Certificate Examination Appeals Due to Illness or Misadventure: Information Guide for Students are available from the Presiding Officer or the Deputy Principal. These documents provide further details of appeal procedures. It is important that you follow the instructions provided.

The process for illness /misadventure for HSC Exams is different to the illness and misadventure process for school based assessment tasks. Students are required to collect an official NESA illness/misadventure form from the Presiding Officer or the Deputy Principal. There are four sections on the form that must be completed by the student, a relevant independent expert, e.g. doctor or police officer, The Presiding Officer and The Principal.

<u>Note</u>: A Doctors Certificate on its own will not be sufficient. The illness misadventure form must be lodged by the Principal within 7 days (for practical examinations, performances or submitted works) and within 7 days of the student's final HSC Examination (for all other examinations). Late appeals will be considered only in exceptional circumstances.

The illness/misadventure appeals process is designed for cases where, because of illness or misadventure, a student's performance in an examination is not a true measure of their achievement.

It does not cover:

- difficulties in preparation or loss of preparation time
- alleged deficiencies in teaching
- loss of study time or facilities prior to the formal study vacation
- misreading of the timetable
- misreading of examination instructions
- failure to enter for the examination in the correct course
- long term illness, such as glandular fever, asthma and epilepsy unless there is evidence of a sudden recurrence during the examination
- conditions for which you have been granted disability provisions unless you experience further difficulties
- courses that are undertaken as a self-tuition student.

It is important that students attend the examinations where possible, even in the case of illness/misadventure. NESA will not uphold an illness/misadventure appeal if the reason for the absence is not considered to be sufficiently serious. Students should consult their school Principal before deciding not to attend an examination. Students will be notified of the results of any appeal on the same day as the release of examination results. If an illness/misadventure appeal is upheld, the student will be awarded the higher of their examination mark and a mark derived from their assessment mark and unaffected components of the examination. The student's Record of School Achievement will indicate if this alternative is used. If a student is absent from an examination and lodges an illness/misadventure appeal that is declined by NESA, they will not receive a result in that course.

EQUIPMENT FOR THE EXAMINATIONS

Students may only take equipment listed below into the examination room – (in clear plastic):

- black pens (blue is also acceptable, but black is easier for markers to read)
- pencils, erasers and a sharpener (use pencils where specifically directed)
- a ruler marked in millimetres and centimetres
- highlighter pens
- specific equipment (such as a calculator) is required for certain examinations and must be provided by the student
- monolingual and/or bilingual print dictionaries relating to the language being examined are permitted into certain Language examinations. Dictionaries cannot be annotated or highlighted in any way, including using stickers to mark a particular place
- water in a clear H₂0 bottle, no label.

For the examinations in which scientific calculators are permitted, students may only use those calculators that appear on NESA's list of approved scientific calculators. Well before the examination, **the student** should check that their calculator is approved. The list of approved scientific calculators, as well as the separate criteria for calculators in the General Mathematics examination, can be found in the HSC Exams section of the NESA website. Before the examination begins, Presiding Officers and Examination Supervisors will inspect any equipment brought into the examination room.

The list of specific equipment for each of these examinations is available on the Equipment checklist page in the HSC Exams section of NESA's website. Equipment should bear only the original inscribed information. Students must supply materials that are in working order (this includes calculators).

Illness/misadventure appeals on the grounds that examination equipment did not work correctly will not be accepted. Students are **not** permitted to borrow equipment during examinations.

Equipment that is not permitted

- Electronic dictionaries
- Mobile phones
- Electronic devices, such as organisers, MP3 players, air pods and dictionaries, are not permitted in an examination room under any circumstances
- Smart watches.

Presiding Officers and supervisors will not be responsible for the safekeeping of any unauthorised material and equipment that has been confiscated, including mobile phones and other electronic devices.

EXAMINATION ROOM PROCEDURES

Students must sit at the desk showing their name and student number. The position of the desk may vary from session to session according to the accommodation and the requirements of the examination.

Students are required to remove their watch and place it in clear view on the examination desk.

It is the student's responsibility to make sure that the correct examination paper has been provided for the course they have entered. When asked to do so by the supervisor, students must also check their examination papers to make sure that there are no pages missing.

Reading time for examination papers is as follows: - Be silent

- 10 minutes of reading and familiarisation time for Paper 1 of the examination in all 2 unit English Courses
- 10 minutes of reading time for all written Language examinations for Beginners, Heritage, Background
 Speakers and Extension courses, and for Continuers courses in modern languages
- 5 minutes of reading time for all other written examinations.

During reading time, students must not write, use any equipment including highlighters, or annotate their examination paper in any way. For examinations in which dictionaries are permitted, you may consult your dictionary during reading time.

For all HSC Examinations students must:

- read the instructions on the examination paper, as well as all questions, carefully. Presiding Officers and supervisors are not permitted to interpret examination questions or instructions relating to questions.
- write their examination centre number and student number on all writing booklets, special answer booklets and answer sheets, unless that information is pre-printed.
- write clearly, preferably with black pen. While blue pen is also acceptable, black pen is easier for markers to read. Pencil may be used only where specifically directed.
- make sure that all answers are written in the correct answer booklets. If a student writes an answer in the wrong booklet, the student should notify the supervisor, and write a note on the front and back of both booklets stating that an answer has been written in the wrong booklet. Answers should not be rewritten, but all parts of the answers should be labelled and handed in.
- stop writing immediately when told to do so by the supervisor.
- arrange completed answers according to the supervisor's instructions and wait for the supervisor to collect them.
- complete the Student Completion Record listing the number of examination booklets used during the examination. This must be checked and countersigned by the supervisor before the student leaves the examination desk.

For all HSC Examinations, Students must NOT:

- begin writing until instructed to do so by the Presiding Officer or supervisor
- write their name or your school's name on writing booklets, answer booklets or sheets, or use any other names, symbols or marks that identify or distinguish you in any way from other students
- leave the examination room during the exam, except in an emergency. If a student has to leave and wants
 to return and resume the examination, they must be supervised while absent from the examination room
- remove an examination paper from the examination room until the examination is over.

CONDUCT DURING THE EXAMINATIONS

Students must follow the day to day rules of the school where they sit for their examinations. Failure to observe these rules may result in zero marks for the examination, no result for the course, or non-award of a Higher School Certificate.

The Principal has the discretion to require all students at the school to remain in the examination room until the end of each examination.

The Presiding Officer and examination supervisors are in charge of students. When assembling before an examination, during the examination and after the examination until all students have left, students must follow the supervisors' instructions at all times, including if there is a disruption such as a blackout.

Students must behave in a polite and courteous manner towards the supervisors and other students.

Students must NOT:

- take a mobile phone or programmable watch or Smart watch or device into the examination room
- take any electronic device, including a digital media player or electronic tablet, into the examination room, unless approved by NESA
- speak to any person other than a supervisor during an examination
- behave in any way likely to disturb the work of any other student or upset the conduct of the examination
- attend an examination while under the influence of alcohol or illegal drugs
- take into the examination room, or refer to during the examination, any books or notes, this booklet, the examination timetable, any paper, or any equipment other than the equipment listed in the examination timetable
- smoke in the examination room
- eat in the examination room, except as approved by the Presiding Officer, eg for diabetic students
- take any writing booklets, whether used or not, from the examination room. Examination question papers may be removed at the end of the examination only if they are not to be used as answer booklets.
- speak or gesture to other students.

Students who do not follow these rules, or cheat in the examinations in any way may be asked to leave the examination room, and you will be reported to NESA. The penalty may be cancellation of the course concerned.

If a student does not make a serious attempt at an examination, they may not receive a result in that course and may not be eligible for the award of the Higher School Certificate.

Students are required to attempt a range of question types throughout the examination paper. Simply attempting multiple choice questions is not sufficient for an attempt to be considered serious. Supervisors of marking will bring to NESA's attention examination answers that contain frivolous or objectionable material. Answers not written in English, except where required or permitted by the question paper, will have zero marks awarded. Actions that may be illegal may be reported to the police.

SECTION IV: ADDITIONAL INFORMATION

This section provides information about:

- HSC pathways
- Disability provisions
- Stage 6 Life Skills Assessment
- Acceleration
- Advanced Standing
- Granting of Leave
- Repeating courses
- University admission
- Student enrolment after the commencement of the HSC Assessment Program
- HSC students who have not met Year 11 requirements
- Where in the school can students, parents and staff go for advice?

HSC PATHWAYS (ACCUMULATION)

Students may accumulate HSC Courses towards the Higher School Certificate over a period of up to five years. Year 11 courses may also be accumulated.

The five-year period is counted from the first year a student satisfactorily completes an HSC Course. It will apply regardless of whether or not studies are deferred for one or more years during the five year period. Accumulation of HSC Courses cannot extend beyond a five year period. This five year period is a 'rolling period' and students wishing to go beyond the five years will have the earliest year's course(s) deleted.

Students who are accumulating courses for the Higher School Certificate receive a Record of Achievement for each calendar year of study. These cumulative transcripts record all Year 11 and HSC Courses satisfactorily completed in the previous five years, including repeat attempts.

On completion of the accumulation, all requirements must have been met for both the Year 11 and the HSC patterns of study.

In the case of an accumulant who is repeating a subject where a major work or project is required, the major work or project entered and marked in a previous year cannot be resubmitted without the special permission of NESA.

DISABILITY PROVISIONS

The Principal may approve Disability Examination Provisions for the HSC Course if a student has a special need that would, in a normal examination situation, prevent him or her from:

- reading the examination questions; and/or
- communicating his or her responses.

Principals have the Authority to decide on and to implement disability provisions for school based assessment tasks including examinations.

Applications for known conditions can be submitted to NESA from mid Term 4 in Year 11 and should be submitted as soon as possible. If students wish to apply for disability provisions, the **student** should inform the Learning Support Team (see **OHS processes related to Disability Provisions**).

Emergency provisions can be arranged if students have an accident just before the examination that impairs their ability to undertake the examination. In such a case **the student** should immediately notify the Learning Support Team or Year advisor.

Application for disability provisions should contain recent evidence of the disability and, in some cases, work examples. Students may need to organise any testing required early in the year to ensure their application reaches NESA by the closing date. If applications do not contain sufficient evidence, NESA's decision may be delayed.

Disability provisions are not available:

- as compensation for difficulties in undertaking a course and preparing for the examination
- for lack of familiarity with the English language.

OHS Procedures related to Disability Provisions

A student or parent on behalf of their student, may nominate to be considered for Disability Provisions Class Teachers or members of the Learning Support Team (LST) may also nominate students.

Nominations for students to be considered for Disability Provisions for the following HSC year are to be made using the application form (see appendix – forms) and given to the Learning and Support Teachers. Students who have accessed Disability Provisions in the Year 11 Course will be automatically nominated to be considered for Disability Provisions for the HSC Course.

At the first Learning Support Team meeting of Term 4 the individual particulars of each nominated student will be discussed. The School Counsellor will provide the primary advice in the decision making process at the LST. A recommendation regarding Disability Provisions will be made about each student who is recommended by the LST.

To be considered for disability provisions, a student must meet specific criteria: One or more of the following:

- a disability confirmation
- an ongoing medical condition
- an injury, illness or accident that may impact on their ability to complete an assessment task or examination
- significant learning delays (literacy levels at least 2 years below national minimum standards).

Provisions should be offered immediately from the commencement of the HSC Course or following the recommendation of Disability Provisions by the LST, providing Disability Provisions similar to those available for the HSC Examinations, for example, writers, additional time and separate supervision. For some students with disabilities alternative tasks may be devised.

All application processes relating to Formal Disability Provisions for HSC Examinations or submitted works including documentation, official application processes and the implementation of the Disability Provisions are overseen by the **Learning and Support Teachers**.

STAGE 6 LIFE SKILLS ASSESSMENT

Student progress in Stage 6 (Year 11 and 12) Life Skills courses is assessed via the achievement of outcomes determined in their individual education plan. Students will be provided with a profile which lists the demonstrated achievement of outcomes for each Life Skills course.

ACCELERATION

Students may undertake Year 11 and/or HSC Courses in advance of their usual cohort or in less than NESA's stated indicative times. The exceptions are VET Industry Curriculum Framework Courses and Beginners language courses. Decisions about the acceleration of Higher School Certificate students will be made by Principals in accordance with the principles contained in NESA's Guidelines for Accelerated Progression.

Accelerants should complete all assessment tasks, or their equivalent, that are undertaken by students completing requirements in the normal time frame. However, there may need to be flexibility in the order and

timing of assessment tasks. Therefore, programs of work may have to be specifically tailored to the accelerant's needs.

ADVANCED STANDING

Prior learning may exempt a student from certain course requirements and internal assessment tasks. Such exemption is called Advanced Standing. Advanced Standing normally applies to Year 11 courses but in certain circumstances may apply to aspects of HSC Courses. For more information, you should consult the Principal.

GRANTING OF LEAVE

The Principal has discretion in granting leave provided that he or she is satisfied that the reason for the absence is substantial and that the progress of the student towards course outcomes will not be unduly affected. Where the period of leave requested is extensive, the student must demonstrate to the Principal that outcomes in each course will be achieved. Educational progress can be ensured by a variety of means, including assignments set by the school, tuition or private study, attendance at another school, distance education lessons and catching up.

REPEATING COURSES

A student may repeat one or more HSC Courses, but they must do so within the five year accumulation period. A course may not be counted more than once towards a student's HSC. The Universities Admissions Centre (UAC) will use the most recent result for a course in the calculation of the Australian Tertiary Admission Rank (ATAR) (see also section 7, 'HSC results').

UNIVERSITY ADMISSION

The Australian Tertiary Admission Rank (ATAR) is calculated for the Universities Admissions Centre (UAC). Students wishing to have an ATAR calculated must ensure that this is recorded on their HSC Confirmation of Entry. NESA passes this information to UAC.

STUDENT ENROLMENT AFTER THE COMMENCEMENT OF THE HSC ASSESSMENT PROGRAM

OHS Procedures relating to students who enter an HSC Course after the commencement of the HSC Assessment program

The Principal must be satisfied that students who are changing courses have satisfactorily completed the relevant Year 11 course (or equivalent), and that they will be able to complete all HSC Course requirements, including Assessment.

For students transferring into the school, the procedures in place should ensure that a fair and valid assessment mark can be calculated.

HSC STUDENTS WHO HAVE NOT MET YEAR 11 REQUIREMENTS

OHS Procedures related to monitoring the provisional entry of students into HSC Courses

There is an expectation that all students commencing HSC Courses have met the requirements of the Year 11 Course in <u>all</u> subjects studied. Failure to do so may result in that student being ineligible to commence HSC Courses.

The Principal may, under special circumstances, allow a student who has received an 'N' determination in a Year 11 course, to proceed to an HSC Course provisionally while concurrently satisfying any outstanding Year 11 course requirements. Principals will, however, be required to confirm at the time of HSC Entries, that the student has now satisfactorily completed the relevant Year 11 course requirements and that their entry for the HSC Course is valid. Under such circumstances all outstanding work related to the N award must be finalised by the completion date, which will be negotiated with the student.

All details of communication with parents and students relating to the conditions applied to the provisional entry of students into HSC Courses should be documented.

WHERE IN THE SCHOOL CAN STUDENTS, PARENTS AND STAFF GO FOR ADVICE?

A copy of the <u>ACE Manual</u> and relevant NESA documents are available on NESA's website: https://ace.nesa.nsw.edu.au

NESA Liaison Officers are located throughout the state and are available to assist schools with NESA's policies and practices relating to curriculum, assessment and credentialing. Liaison Officers are listed on the following website: https://www.nsw.gov.au/education-and-training/nesa/contact-us

Application for Special Consideration

ORANGE HIGH SCHOOL

Application for Special Consideration - Stage 6 (Years 11 and 12)

Accident / Misadventure / Illness / Extension / Special Circumstances / Consideration of absence



Students should always complete/hand in the task/exam as soon as possible and follow it up with an Application for Special Consideration to avoid a zero mark. Consideration of absence and extension documentation must be submitted at least 5 days prior to due date.

Student Name:		Class:	
Subject / Course:	Tead	her	
Task/ Exam	Due Date:	Date of submission:	国 /
Student Statement: (to be completed by the	student)		鞷
My appeal is being lodged for the following re	eason/s {please tid	ck all those that apply ✓:	装
Illness / misadventure / extension / considerat	ion of absence	Final course rank	點
The awarding of zero / N warning	[Acceptable reason for late submission	9.0
Final assessment mark		Acceptable reason for non-submission	
I did not complete/submit the task/exam or	the due date for	the following reasons and effect on task was:	_
Attach supporting documentation (e.g. medic	al certificate) to t	his sheet and return it to the faculty head teache	er.
Student signature:	_Parent signature	Date:	_
CRT comment re student preparation for tas	k Signature of CF	RTDate:	_
Head Teacher comment:			
			\neg
Recommendation of Head Teacher:			
Non-attempt, zero awarded, N award		Late submission, zero awarded	
Resit		Estimate to be given	
Extension of time granted		Other	
Signature of HT		Date:	
Decision of Deputy Principal:	roved	not approved	
Comment (Optional)			
Signature of DP		Date	

Office Use: *HT to consult with CRT; HT to submit appeal to DP; DP considers application and consults with principal if required; DP informs HT of response via Sentral; HT informs student *Original to student file; two copies to Faculty HT teacher for monitoring folder and copy to give to the student

ORANGE HIGH SCHOOL

Application for Special Consideration - Stage 6 (Years 11 and 12)

This process ensures that students are treated fairly and equitably across the school. It is vital that any student who does not hand in or sit a task at the appointed time uses this process. Students cannot negotiate ANY changes, no matter how small, in timing of the handing in or sitting of a task with their Teacher or Head Teacher, no matter what the circumstances.

You may lodge an **Application for Special Consideration for Accident/ Misadventure/ Illness/ Extension/ Special Circumstances/ Consideration of absence** if you believe that circumstances occurring immediately prior to or during and assessment task or exam, and which were beyond your control, affected your performance. The right to submit and the responsibility for doing so rests with you, except where it is impossible for you to do so, such as in cases of severe illness.

Students should complete/hand in the task/exam as soon as possible and follow it up with an Application for Special Consideration to avoid a zero mark.

All **Application for Special Consideration** relating to assessment tasks are to be lodged to the relevant Head Teacher within 48 hours of the due date of the task. Students lodging an appeal should carefully fill out the form. Teachers are available to provide support to students lodging an appeal. Completed forms are to be handed to the Head Teacher of the faculty concerned.

Applications for Special Consideration *may be in respect of:*

- Illness or accident i.e. illness or physical injuries suffered directly by you which affected your performance in the assessment task (e.g. influenza, an asthma attack, cut hand).
- Misadventure i.e. any other event beyond your control which affected your performance in the assessment task (e.g. death of a family member, car accident, witness to an accident).
- Regional or State representation at a sporting or cultural event.

Applications for Special Consideration process does not cover:

- Matters relating to long-term loss of preparation time, alleged inadequacies of teaching, loss of study time or facilities, computer technology failure.
- Matters that could have been avoided by the student (e.g. misreading of timetable).
- Long-term illness such as glandular fever, asthma and epilepsy.

In all cases the school requires evidence that clearly identifies the disadvantage you experienced for the task. Your application must include:

- A statement explaining how you were affected during the assessment task.
- A medical certificate with details of the illness, together with a statement about how your performance in the assessment task may have been affected. In cases of misadventure, evidence from other sources (e.g. police statements and/or other statements explaining how your performance in the assessment task may have been affected) should be provided.
- A statement from your teacher. This should contain reference to your preparation for the assessment task and any other
 information deemed relevant to the genuineness of the appeal.

The Head Teacher will first consider applications for Special Consideration by making a recommendation and submitting the form to the Deputy Principal. The final decision on an appeal will be made by the Deputy Principal in consultation with the Principal and communicated to you by the Head Teacher.


If the appeal is upheld, you will receive either the mark you actually gained on the task, or an estimated mark, on the judgement of the teacher and Head Teacher or arrangements will be made for you to re-sit or resubmit the assessment. Since students often perform better under stressful conditions than they expect, it is important to complete the task if possible rather than rely on predictions or estimates.

If an **exam** is missed the student must follow the same procedure as outlined above.



Woodward Street PO Box 654, Orange NSW 2800 P (02) 6362 3444 F (02)6361 3616 http://www.orange-h.schools.nsw.gov.au

Orange High School



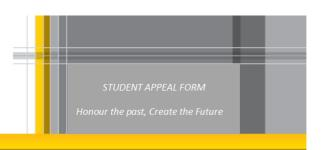
Higher School Certificate Assessment Cover Sheet

Subject:	Year:	Teacher	:
Assessment Task Number (As per A	Assessment Policy bo	oklet):	
Assessment Task Title:			
Assessment Weighting:	%		
Date Distributed:		Date Due:	
All Higher School Certificate A platform that your teacher has submitted late, unless an Illne	specified by 9.00am	on the due date. Zero mark	s if the Assessment Task is
Comments by Teacher:			
Assessment Criteria/Marking Rubr	ric:		
Attach copy given to you when the	task was distributed.		
HSC Certific	cate Assessment Sub	mission Receipt	
Student's Name:	Asses	sment Task Title:	
Date receipted to Student:			
Student's Signature:			
Teacher's Signature:			
Subject Name:	Class Tit	le:	



Woodward Street PO Box 654, Orange NSW 2800 P (02) 6362 3444 F (02) 6361 3616 http://www.orange-h.schools.nsw.gov.au

Orange High School



Higher School Certificate Non-Completion of Course Determination

Student Appeal Form

This form should be completed only if the student feels that he/she has met the NESA course completion requirements as detailed in the **Principal's Determination Form**, and is requesting a school review of the decision to issue the determination(s) of non-completion of course requirements.

student is under 18 years of age) and submitted to the Principal by:	
Student Name:Principal to	insert date)
Student Number:	
School Name:	
Student's Home Address:	
In lodging an appeal, you are asking the Principal to reconsider his/her decision to gi non-completion of course requirements in a course. The Principal, in consultation wi Head Teacher of the course, will review your performance in the course and give cor in support of your appeal. The Principal will decide whether there is sufficient evider determination.	ith your Class Teacher or the nsideration to your statement
I wish to have the Principal reconsider his/her decision to issue me a determination of requirements in the following course(s):	of non- completion of course
Course Name (Please list Extension courses separately)	Course Number

Student Statement in Support of Appeal

You need to detail how you have completed all NESA course completion requirements. You should refer to any warning letters you have been sent and provide details of tasks or assignments you may now have completed.

If you are appealing in a number of courses you need to name and comment on each course separately. Additional pages may be attached if you are appealing in more than three courses or if more space is needed.

My appeal is based on the following g	rounds:	
Course:		
Course:		
Course:		
and RoSA timetable of actions for schoreviewed by the ESA. Once the Princip	utcome of the School Review of your appear ools. If the Principal declines your appear oal notifies you of the outcome of the So an unsuccessful appeal reconsidered by	al you may ask to have the matter chool Review of your appeal, ask
Student's Signature:	Date:	
Parent/Guardian's Signature:	Date:	



Woodward Street PO Box 654, Orange NSW 2800 P (02) 6362 3444 F (02)6361 3616 http://www.orange-h.schools.nsw.gov.au

Orange High School



Disability Provisions for Higher School Certificate

Disability Provisions for HSC Examinations are approved by NSW Education Standards Authority (NESA). This can be a lengthy process, which requires documentation to support.

If you wish to apply for Disability Provisions, please complete the form below, and return to the Learning Support Team, as soon as possible.

Student Name:	Student Number:
Reason for application:	
Do you have documentation to support your ap professionals)	plication? (e.g. Doctor's certificates, letters from other health
Have you previously had Special Provisions for e	exams at Orange High School? If so, what were they?
Student Signature:	
Parent/Guardian's Signature:	Date:

SECTION VI: ASSESSMENT CALENDAR

School Term Dates

Term 4, 2024	14 October – 20 December 2024 (10 weeks)
Term 1, 2025	31 January – 11 April 2025 (11 weeks)
Term 2, 2025	28 April – 4 July 2025 (10 weeks)
Term 3, 2025	21 July – 26 September 2025 (10 weeks)

Examination Dates

Trial Higher School	Term 3, 2025: Weeks 5 and 6
Certificate Examinations	18 August – 29 August 2025

ASSESSMENT CALENDAR TERM 4, 2024

DATE	SUBJECT	TYPE OF TASK
Week 1		
Week 2		
Week 3		
Week 4		
Week 5		
Week 6		
Week 7	Legal Studies	Written response
	Mathematics Advanced	Assignment
	Mathematics Standard 1	Assignment
	Mathematics Standard 2	Assignment
	Numeracy	Assignment
Week 8	Business Studies	Operations - research, short and long responses
	Exploring Early Childhood	Case study - Child's toy
	Food Technology	Food industry report - Case study
	Industrial Technology (Metals and Engineering)	Major project folio
	Industrial Technology (Timber and Furniture)	Major project folio
	Mathematics Extension 1	Assignment
	Modern History	Research and written task
	Music 1	Composition portfolio and aural analysis
	Physics	Practical assessment
	Textiles and Design	Designing and planning presentation
Week 8-9		
Week 9	Agriculture	Report – Farm product study
	Drama	Group performance and written response
	Earth and Environmental Science	End of module review
	English Advanced	Multimodal task
	English Standard	Multimodal task
	English Studies	Multimodal task
	Mathematics Extension 2	Assignment
	PDHPE	Research project
	Society and Culture	Research report
	Visual Arts	Development of body of work
Week 10	Community and Family Studies	Independent research project
	Geography	Research task
	Sport Lifestyle and Recreation studies	Resistance training program design
	Visual Design	Design work and design journal submission

ASSESSMENT CALENDAR TERM 1, 2025

DATE	SUBJECT	TYPE OF TASK	
Week 1			
Week 2			
Week 3	Chemistry	Equilibrium in-class test	
	English Extension 1	Imaginative response and reflection	
Week 4	English Extension 2	Viva Voce	
Week 5	Engineering Studies	Engineering project report	
Week 6	Agriculture	Research task	
	Drama	IP progress presentation and Logbook submission	
	Science Extension	Research proposal and progress report	
	Textiles and Design	Contemporary Designer case study	
Week 7	Business Studies	Marketing - business report	
	Investigating Science	Practical report	
Week 8	Biology	Scientific skills practical	
	Dance	Performance diary and interview	
		 Core performance and composition 	
	Mathematics Advanced	In class task with notes	
	Mathematics Standard 1	In class task with notes	
	Mathematics Standard 2	In class task with notes	
	Music 1	Presentation of performance and Viva Voce	
	Numeracy	Assignment	
	Sport Lifestyle and Recreation studies	Practical test games sports applications	
Week 9	Mathematics Extension 1	In class task with notes	
	Modern History	Historical analysis and written response	
Week 10	Geography	Fieldwork report	
	History Extension	Historical project	
	Industrial Technology (Metals and Engineering)	Industry study report	
	Industrial Technology (Timber and Furniture)	Industry study report	
	Legal Studies	Topic test	
	Mathematics Extension 2	In class task with notes	
	PDHPE	Report and analysis	
	Society and Culture	Research essay	
Week 11	Community and Family Studies	Research task	
	Drama	Performance essay	
	Food Technology	Food manufacture - investigation report	
	Visual Design	Design work in progress and design journal	
		submission	

ASSESSMENT CALENDAR TERM 2, 2025

DATE	SUBJECT	TYPE OF TASK
Week 1		
Week 2	English Advanced	Extended response
	English Standard	Analytical response
Week 3		
Week 4	Engineering Studies	Topic test
Week 5	English Extension 2	Literature review
	Mathematics Standard 1	Assignment
	Mathematics Standard 2	Assignment
	Numeracy	Assignment
	Physics	Depth study - Research assessment
Week 6	Business Studies	Case study
	English Extension 1	Critical response with related text
	Exploring Early Childhood	Information report
	Mathematics Advanced	Assignment
	Visual Arts	Extended written response
Week 7	Dance	Performance diary and interview – Major study
	Investigating Science	Depth study and applications
	Mathematics Extension 1	Assignment
Week 8	Agriculture	First-hand investigation – Plant/Animal production
	Food Technology	Food product development
		- Experiment and preparation
	Modern History	In class response
	Music 1	Presentation or submission
	Society and Culture	Research task/Essay
	Sport Lifestyle and Recreation studies	Report
	Textiles and Design	Project development and management report
Week 9	Legal Studies	Research task
	Mathematics Extension 2	Assignment
	PDHPE	Research task
	Science Extension	Statistical case study
Week 10	Biology	Depth study research report
	Community and Family Studies	Technology case study
	English Studies	Portfolio of work
	Geography	In class task
	Visual Design	Design work and design journal submission

ASSESSMENT CALENDAR TERM 3, 2025

DATE	SUBJECT	TYPE OF TASK	
Week 1	Chemistry	Magazine report	
	English Extension 2	Critique of creative process	
Week 2	Dance	HSC Trial Assessment core performance, composition and major study	
	Drama	HSC Trial Practical Examination, Individual project and group performance	
	English Advanced	Composition and reflection	
	English Standard	Composition and reflection	
	Industrial Technology (Timber and Furniture)	Major project folio	
	Industrial Technology (Metals and Engineering)	Major project folio	
	Science Extension	Scientific research report	
Week 3	Earth and Environmental Science	Depth study	
	Engineering Studies	Engineering report	
Week 4	Exploring Early Childhood	Research task	
	Numeracy	Assignment	
	Visual Arts	Resolving the body of work	
	Visual Design	Scaffolded designer study and design work	
Weeks 5-6	Agriculture	HSC Trial Examinations	
	Biology	HSC Trial Examinations	
	Business Studies	HSC Trial Examinations	
	Chemistry	HSC Trial Examinations	
	Community and Family Studies	HSC Trial Examinations	
	Construction VET	HSC Trial Examinations	
	Dance	HSC Trial Examination	
	Earth and Environmental Science	HSC Trial Examinations	
	Engineering Studies	HSC Trial Examinations	
	English Advanced	HSC Trial Examinations	
	English Extension 1	HSC Trial Examinations	
	English Standard	HSC Trial Examinations	
	English Studies	HSC Trial Examinations	
	Food Technology	HSC Trial Examinations	
	Geography	HSC Trial Examinations	
	History Extension	HSC Trial Examinations	
	Hospitality (Food and Beverage) - VET	HSC Trial Examinations	
	Industrial Technology (Metals and Engineering)	HSC Trial Examinations	
	Industrial Technology (Timber and Furniture)	HSC Trial Examinations	
	Investigating Science	HSC Trial Examinations	
	Legal Studies	HSC Trial Examinations	
	Mathematics Advanced	HSC Trial Examinations	
	Mathematics Extension 1	HSC Trial Examinations	
	Mathematics Extension 2	HSC Trial Examinations	
	Mathematics Standard 1	HSC Trial Examinations	
	Mathematics Standard 2	HSC Trial Examinations	
	Modern History	HSC Trial Examinations	
	Music 1	HSC Trial Examinations	
	PDHPE	HSC Trial Examinations	
	Physics	HSC Trial Examinations	
	Society and Culture	HSC Trial Examinations	
	Textiles and Design	HSC Trial Examinations	
	Visual Arts	HSC Trial Examinations	
Week 7	History Extension	Historical project essay	
	Sport Lifestyle and Recreation	Individual games and skills application assessment	
Week 8	Drama	HSC Trial Written Examination	
Week 9			
Week 10			

SECTION VII: SUBJECTS, COURSE COMPONENTS, OUTCOMES ASSESSED AND WEIGHTINGS

Agriculture

FACULTY and SUBJECT NAME: TAS - Agriculture					2 UNIT
Component	Task 1	Task 2	Task 3	Task 4	Weighting
	Report Farm Product Study	Research Task Elective topic	First-hand Investigation Plant/Animal Production	HSC Trial Examination	%
	Term 4, Week 9	Term 1, Week 6	Term 2, Week 8	Term 3, Weeks 5-6	
	Outcomes assessed	Outcomes assessed	Outcomes assessed	Outcomes assessed	
	H3.1, H3.2, H3.3, H3.4	H3.4, H4.1, H5.1,	H1.1, H2.1, H2.2,	All outcomes may be assessed	
Knowledge and understanding of course content	5	10	10	15	40
Knowledge, understanding and skills required to manage agricultural production systems	5	10	10	15	40
Skills in effective research, experimentation and communication	10	0	10	0	20
Total	20	20	30	30	100

Table of HSC Outcomes: Agriculture

HSC Course	A student: -
H1.1	explains the influence of physical, biological, social, historical and economic factors on sustainable agricultural production
H2.1	describes the inputs, processes and interactions of plant production systems
H2.2	describes the inputs, processes and interactions of animal production systems
H3.1	assesses the general business principles and decision-making processes involved in sustainable farm management and marketing of farm products
H3.3	critically examines the technologies and technological innovations employed in the production and marketing of agricultural product
H3.4	evaluates the management of the processes in agricultural systems
H4.1	justifies and applies appropriate experimental techniques, technologies, research methods and data presentation and analysis in relation to agricultural problems and situations
H5.1	evaluates the impact of innovation, ethics and current issues on Australian agricultural systems

Biology

FACULTY AND SU		2 UNIT		
Component	Task 1	Task 2	Task 3	Weighting
	Scientific Skills Practical	Depth Study Research Report	HSC Trial Examination	%
	Term 1, Week 8	Term 2, Week 10	Term 3, Weeks 5-6	
	Outcomes assessed BIO12-2, BIO12-3, BIO12-5, BIO12-6, BIO12-12	Outcomes assessed BIO12-4, BIO12-5, BIO12-6, BIO12-7, BIO12-14	Outcomes assessed BIO12-1, BIO12-2, BIO12-3, BIO12-4, BIO12-5, BIO12-6, BIO12-7, BIO12-12, BIO12-13, BIO12-14, BIO12-15	
Knowledge and understanding	5	10	25	40
Working Scientifically Depth study	25	30	5	60
Total	30	40	30	100

The components and weighting for Year 12 are mandatory

Component	Weighting
Skills in working scientifically	60
Knowledge and understanding of course content	40
	100

Table of HSC Outcomes: Biology

HSC Course	A student: -		
BIO12-1	develops and evaluates questions and hypotheses for scientific investigation		
BIO12-2	designs and evaluates investigations in order to obtain primary and secondary data and information		
BIO12-3	conducts investigations to collect valid and reliable primary and secondary data and information		
BIO12-4	selects and processes appropriate qualitative and quantitative data and information using a range of appropriate media		
BIO12-5	analyses and evaluates primary and secondary data and information		
BIO12-6	solves scientific problems using primary and secondary data, critical thinking skills and scientific processes		
BIO12-7	communicates scientific understanding using suitable language and terminology for a specific audience or purpose		
BIO12-12	explains the structures of DNA and analyses the mechanisms of inheritance and how processes of reproduction ensure continuity of species		
BIO12-13	explains natural genetic change and the use of genetic technologies to induce genetic change		
BIO12-14	analyses infectious disease in terms of cause, transmission, management and the organism's response, including the human immune system		
BIO12-15	explains non-infectious disease and disorders and a range of technologies and methods used to assist, control, prevent and treat non-infectious disease		

Business Studies

FACULTY and SUBJECT NAME: HSIE – Business Studies					2 UNIT
Component	Task 1	Task 2	Task 3	Task 4	Weighting
	Operations Research and short and long responses	Marketing Business report	Case Study Analysis Test/ Extended response	HSC Trial Examination	%
	Term 4, Week 8	Term 1, Week 7	Term 2, Week 6	Term 3, Weeks 5-6	
	Outcomes assessed	Outcomes assessed	Outcomes assessed	Outcomes assessed	
	H2, H4, H5, H9	H4, H6, H7, H8, H9	H5, H8, H9, H10	H1, H3, H8, H9	
Knowledge	10	5	10	15	40
Communication	5	5	5	5	20
Inquiry and research	10	10	0	0	20
Stimulus-based skills	0	5	5	10	20
Total	25	25	20	30	100

Table of HSC Outcomes: Business Studies

HSC Course	A student: -
H1	critically analyses the role of business in Australia and globally
H2	evaluates management strategies in response to changes in internal and external influences
Н3	discusses the social and ethical responsibilities of management
H4	analyses business functions and processes in large and global businesses
H5	explains management strategies and their impact on businesses
H6	evaluates the effectiveness of management in the performance of businesses
H7	plans and conducts investigations into contemporary business issues
Н8	organises and evaluates information for actual and hypothetical business situations
Н9	communicates business information, issues and concepts in appropriate formats
H10	applies mathematical concepts appropriately in business situations

Chemistry

FACULTY AND SUBJECT NAME: SCIENCE – Chemistry					
Component	mponent Task 1 Task 2 Task 3				
	Equilibrium In-class test	Depth Study Magazine Report	HSC Trial Examination	%	
	Term 1, Week 3	Term 3, Week 1	Term 3, Weeks 5-6		
	Outcomes assessed CHE12-5, CHE12-6, CHE12-12	Outcomes assessed CHE12-1, CHE12-2, CHE12-4, CHE12-7, CHE12-12, CHE12-13, CHE12-14, CHE12-15	Outcomes assessed CHE12-1, CHE12-2, CHE12-3, CHE12-4, CHE12-5, CHE12-6, CHE12-7, CHE12-12, CHE12-13, CHE12-14, CHE12-15		
Knowledge and understanding	5	10	25	40	
Skills in working scientifically	30	25	5	60	
Total	35	35	30	100	

The components and weighting for Year 12 are mandatory

Component	Weighting %
Skills in working scientifically	60
Knowledge and understanding of course content	40
	100

Table of HSC Outcomes: Chemistry

HSC Course	A student: -
CHE12-1	develops and evaluates questions and hypotheses for scientific investigation
CHE12-2	designs and evaluates investigations in order to obtain primary and secondary data and information
CHE12-3	conducts investigations to collect valid and reliable primary and secondary data and information
CHE12-4	selects and processes appropriate qualitative and quantitative data and information using a range of appropriate media
CHE12-5	analyses and evaluates primary and secondary data and information
CHE12-6	solves scientific problems using primary and secondary data, critical thinking skills and scientific processes
CHE12-7	communicates scientific understanding using suitable language and terminology for a specific audience or purpose
CHE12-12	explains the characteristics of equilibrium systems, and the factors that affect these systems
CHE12-13	describes, explains and quantitatively analyses acids and bases using contemporary models
CHE12-14	analyses the structure of, and predicts reactions involving, carbon compounds
CHE12-15	describes and evaluates chemical systems used to design and analyse chemical processes

Community and Family Studies

FACULTY AND SUBJECT NAME: PDHPE – Community and Family Studies					
Component	Task 1	Task 2	Task 3	Task 4	Weighting
	Independent Research Project	Research Task	Technology Case Study	HSC Trial Examination	%
	Term 4, Week 10	Term 1, Week 11	Term 2, Week 10	Term 3, Weeks 5-6	
	Outcomes	Outcomes	Outcomes	Outcomes	
	assessed	assessed	assessed	assessed	
	H4.1, H4.2	H3.4, H4.1, H4.2	H1.1, H2.2, H2.3,	All outcomes	
			H3.1, H5.1, H6.2		
Knowledge and understanding of course content	10	5	5	20	40
Skills critical thinking, research, analysing and communicating	10	20	20	10	60
Total	20	25	25	30	100

Table of HSC Outcomes: Community and Family Studies

Course	A student: -
H1.1	analyses the effect of resource management on the well-being of individuals, groups, families and communities
H2.1	analyses different approaches to parenting and caring relationships
H2.2	evaluates strategies to contribute to positive relationships and the well-being of individuals, groups, families and communities
H2.3	critically examines how individual rights and responsibilities in various environments contribute to well-being
H3.1	analyses the socio-cultural factors that lead to special needs of individuals in groups
H3.2	evaluates networks available to individuals, groups and families within communities
H3.3	critically analyses the role of policy and community structures in supporting diversity
H3.4	critically evaluates the impact of social, legal and technological change on individuals, groups, families and communities
H4.1	justifies and applies appropriate research methodologies
H4.2	communicates ideas, debates issues and justifies opinions
H5.1	proposes management strategies to enable individuals and groups to satisfy their specific needs and to ensure equitable access to resources
H5.2	develops strategies for managing multiple roles and demands of family, work and other environments
H6.1	analyses how the empowerment of women and men influences the way they function within society
H6.2	formulates strategic plans that preserve rights, promote responsibilities and establish roles leading to the creation of positive social environments

Construction

RTO - Department of Education - 90333, 90222, 90072, 90162



Qualification: 1BCPC20220 Certificate II in Construction Pathways (Release 6) & Statement of Attainment towards CPC20120 Certificate II in Construction (Release 3)

Cohort 2024 - 2025

Training Package CPC Construction, Plumbing and Services Training Package Release 8.0

School Name: Orange High School

Assessment Schedule Year 12 - 2025

	Assessment Tasks for ificate II in Construction Pathways (Release 6) owards CPC20120 Certificate II in Construction		Task 5 Option 5.1, 5.2 or 5.3	Task 6 Tools and equipment	Task 7 Group project		HSC TRIAL EXAM
Ongoing asses	sment of skills and knowledge is collected thro forms part of the evidence of competence of s	oughout the	Week 10 Term 4, 2024	Week 10 Term 1	Week 10 Term 3		Week 5/6 Term 3
Code	Unit of Competency	HSC Examinable Unit					
CPCCBL2001	Handle and prepare bricklaying and blocklaying materials		Х				
CPCCBL2002	Use bricklaying and blocklaying tools and equipment		Х				
CPCCWF2002	Use wall and floor tiling tools and		X				
CPCCCM2013	Undertake basic installation of wall tiles		X				
CPCCJN2001	Assemble components		X			1	
CPCCJN3004	Manufacture and assemble joinery		Х				
CPCCCA2002	Use carpentry tools and equipment			X			
CPCCCM2005	Use construction tools and equipment	√		Х		1	
CPCCCA2011	Handle carpentry materials			Х		1	
CPCCVE1011	Undertake a basic construction project				Х		
CPCCOM1012	Work effectively and sustainability in the construction industry	√			X		

Depending on the achievement of units of competency, the possible qualification outcome is a 1BCPC20220 Certificate II in Construction Pathways (Release 6) & Statement of Attainment towards CPC20120 Certificate II in Construction (Release 3).

For students sitting the optional HSC exam, an estimated mark is required. This mark is to be an estimate of likely performance in the HSC examination and will reflect each student's achievement of tasks similar to the HSC examination, such as a trial HSC examination.

The assessment components in this course are competency based. Students must demonstrate they have gained the knowledge and skills of each unit of competency, to industry standards. Competency assessment is graded as "not yet competent" or "competent". In some cases, other descriptive words may be used leading up to "competent".

Dance

FACULTY AND SUBJECT NAME: CAPA – Dance					
Component	Task 1	Task 2	Task 3	Task 4	Weighting
	Performance Diary and Interview Core Performance Core Composition	Performance Diary and Interview Major Study	HSC Trial Assessment Core Performance Core Composition Major Study	HSC Trial Examination	%
	Term 1, Week 8	Term 2, Week 7	Term 3, Week 2	Term 3, Weeks 5-6	
	Outcomes assessed	Outcomes assessed	Outcomes assessed	Outcomes assessed	
	H1.1, H1.2, H1.3, H2.1, H2.2, H2.3, H3.1, H3.2, H3.3, H3.4	H1.1, H1.2, H1.3, H1.4, H2.1, H2.2, H2.3, H3.1, H3.2, H3.3, H3.4, H4.1, H4.2, H4.3, H4.4, H4.5	H1.1, H1.2, H1.3, H1.4, H2.1, H2.2, H2.3, H3.1, H3.2, H3.3, H3.4	H4.1, H4.2, H4.3, H4.4, H4.5	
Core Performance	10		10		20
Core Composition	10		10		20
Core Appreciation				20	20
Major Study		20	20		40
Totals	20	20	40	20	100

Table of HSC Outcomes: Dance

HSC Course	A student: -					
H1.2	understands dance from artistic, aesthetic and cultural perspectives through movement and in written and oral form					
H1.2	performs, composes and appreciates dance as an art form					
H1.3	appreciates and values dance as an art form through the interrelated experiences of performing, composing and appreciating dances					
H1.4	acknowledges and appreciates the relationship of dance and other media					
H2.1	understands performance quality, interpretation and style relating to dance performance					
H2.2	performs dance skills with confidence, commitment, focus, consistency, performance quality and with due consideration of safe dance practices					
H2.3	values the diversity of dance performance					
H3.1	identifies and selects the appropriate elements of composition/ choreography in response to a specific concept/intent					
H3.2	demonstrates the use of the elements of composition/ choreography in a personal style in response to a specific concept/intent					
H3.3	recognises and values the role of dance in achieving individual expression					
H3.4	explores, applies and demonstrates the combined use of compositional principles and technological skills in a personal style in response to a specific concept/intent					
H4.1	understands the concept of differing artistic, social and cultural contexts of dance					
H4.2	recognises, analyses and evaluates the distinguishing features of major dance works					
H4.3	utilises the skills of research and analysis to examine dance as an art form					
H4.4	demonstrates in written and oral form, the ability to analyse and synthesise information when making discriminating judgments about dance					
H4.5	acknowledges that the art form of dance is enhanced through reflective practice, study and evaluation					

Drama

FACULTY AND SUBJECT NAME: CAPA – Drama					
Component	Task 1	Task 2	Task 3	Task 4	Weighting
	Core Component: Australian Drama	Individual Project (IP)	Studies in Drama and Theatre	HSC Trial Examination	%
	and Theatre Group Performance and Written Response	IP Progress Presentation and Logbook Submission	Performance essay	Practical Exam: Individual project (IP) and Group Performance (GP) Written Exam: Written Examination	
	Term 4, Week 9	Term 1, Week 6	Term 1, Week 11	Practical: Term 3, Week 2 Written: Term 3, Week 8	
	Outcomes assessed	Outcomes assessed	Outcomes assessed	Outcomes assessed	
	1.1, 1.2, 1.7, 2.2, 3.1, 3.2, 3.3	1.2, 1.5, 1.7	2.1, 2.2, 2.3, 3.1, 3.2, 3.3	1.1, 1.2, 1.3, 1.4, 1.5, 1.6, 1.7, 2.1, 2.2, 2.3, 3.1, 3.2, 3.3	
Making	10	20		10	40
Performing	5		15	10	30
Critically Studying	10		10	10	30
Total	25	20	25	30	100

Table of HSC Outcomes: Drama

Outcome	A student: -
	Making
H1.1	uses acting skills to adopt and sustain a variety of characters and roles
H1.2	uses performance skills to interpret and perform scripted and other material
H1.3	uses knowledge and experience of dramatic and theatrical forms, styles and theories to inform and enhance individual and group devised works
H1.4	collaborates effectively to produce a group-devised performance
H1.5	demonstrates directorial skills
H1.6	records refined group performance work in appropriate form
H1.7	demonstrates skills in using the elements of production
H1.8	recognises the value of the contribution of each individual to the artistic effectiveness of productions
H1.9	values innovation and originality in group and individual work
	Performing
H2.1	demonstrates effective performance skills
H2 2	uses dramatic and theatrical elements effectively to engage an audience
H2.3	demonstrates directorial skills for theatre and other media
H2.4	appreciates the dynamics of drama as a performing art
H2.5	appreciates the high level of energy and commitment necessary to develop and present a performance
	Critically Studying
H3.1	critically applies understanding of the cultural, historical and political contexts that have influenced specific drama and theatre practitioners, styles and movements
H3.2	analyses, synthesises and organises knowledge, information and opinion in coherent, informed oral and written responses
H3.3	demonstrates understanding of the actor-audience relationship in various dramatic and theatrical styles and movements
H3.4	appreciates and values drama and theatre as significant cultural expressions of issues and concerns in Australian and other societies
H3.5	appreciates the role of the audience in various dramatic and theatrical styles and movements

Earth and Environmental Science

FACULTY AND SUBJECT NAME: SCIENCE – Earth and Environmental Science					
Component	Task 1	Task 2	Task 3	Weighting	
	End of Module Review	Depth Study	HSC Trial Examination	%	
	Term 4, Week 9	Term 3, Week 3	Term 3, Weeks 5-6		
	Outcomes assessed EES 12.4, EES 12.5, EES 12.7, EES 12.14	Outcomes assessed EES 12.1, EES 12.2, EES 12.3, EES 12.6, EES 12.7, EES 12.13	Outcomes assessed EES 12.1, EES 12.2, EES 12.3, EES 12.4, EES 12.5, EES 12.6, EES 12.7, EES 12.12, EES 12.13, EES 12.14, EES 12.15		
Knowledge and understanding	5	10	25	40	
Skills in working scientifically	30	25	5	60	
Total	35	35	30	100	

The components and weighting for Year 12 are Mandatory

Component	Weighting
Skills in working scientifically	60
Knowledge and understanding of course content	40
	100

Table of HSC Outcomes: Earth and Environmental Science

HSC Course	A student: -
EES 12-1	develops and evaluates questions and hypotheses for scientific investigation
EES 12-2	designs and evaluates investigations in order to obtain primary and secondary data and information
EES 12-3	conducts investigations to collect valid and reliable primary and secondary data and information
EES 12-4	selects and processes appropriate qualitative and quantitative data and information using a range of appropriate media
EES 12-5	analyses and evaluates primary and secondary data and information
EES 12-6	solves scientific problems using primary and secondary data, critical thinking skills and scientific processes
EES 12-7	communicates scientific understanding using suitable language and terminology for a specific audience or purpose
EES 12-12	describes and evaluates the models that show the structure and development of the Earth over its history
EES 12-13	describes and evaluates the causes of the Earth's hazards and the ways in which they affect, and are affected by, the Earth's systems
EES 12-14	analyses the natural processes and human influences on the Earth, including the scientific evidence for changes in climate
EES 12-15	describes and assesses renewable and non-renewable Earth resources and how their extraction, use, consumption and disposal affect the Earth's systems

Engineering Studies

FACULTY AND SUBJECT NAME: TAS – Engineering Studies					2 UNIT
Component	Task 1	Task 2	Task 3	Task 4	Weighting %
	Engineering Project Report	Topic Test	Engineering Report	HSC Trial Examination	%
	Civil Structures Bridge	Personal and Public Transport	Aeronautical Engineering		
	Term 1, Week 5	Term 2, Week 4	Term 3, Week 3	Term 3, Weeks 5-6	
	Outcomes assessed	Outcomes assessed	Outcomes assessed	Outcomes assessed H4.3, H5.1,	
	H2.1, H4.1, H.42	H3.1, H3.3, H4.3, H6.1	H4.3, H5.1, H5.2, H6.1	H5.2, H6.1	
Knowledge and understanding of course content	25	5	10	20	60
Knowledge and skills in research, problem solving and communication related to engineering practice	15	5	10	10	40
Total	40	10	20	30	100

Table of Outcomes: Engineering Studies

HSC Course	A student: -
H1.1	describes the scope of engineering and critically analyses current innovations
H1.2	differentiates between properties of materials and justifies the selection of materials, components and processes in engineering
H2.1	determines suitable properties, uses and applications of materials in engineering
H2.2	analyses and synthesises engineering applications in specific fields and reports on the importance of these to society
H3.1	demonstrates proficiency in the use of mathematical, scientific and graphical methods to analyse and solve problems of engineering practice
H3.2	uses appropriate written, oral and presentation skills in the preparation of detailed engineering reports
H3.3	develops and uses specialized techniques in the application of graphics as a communication tool
H4.1	investigates the extent of technological change in engineering
H4.2	applies knowledge of history and technological change to engineering-based problems
H4.3	applies understanding of social, environmental and cultural implications of technological change in engineering to the analysis of specific engineering problems
H5.1	works individually and in teams to solve specific engineering problems and in the preparation of engineering reports
H5.2	selects and uses appropriate management and planning skills related to engineering
H6.1	demonstrates skills in research and problem-solving related to engineering
H6.2	demonstrates skills in analysis, synthesis and experimentation related to engineering

English Studies

FACULTY AND SUBJECT NAME: ENGLISH – English Studies				2 UNIT
Component	Task 1	Task 2	Task 3	Weighting
	Multimodal Task	Portfolio of Work	HSC Trial Examination	%
	Common Module: Texts and Human Experiences	All Modules	Common Module (10%) Elective Module (5%) Writing Skills (5%)	
	Term 4, Week 9	Term 2, Week 10	Term 3, Weeks 5-6	
	Outcomes assessed	Outcomes assessed	Outcomes assessed	
	ES12-2, ES12-6,	ES12-3, ES12-4,	ES12-1, ES12-2,	
	ES12-7, ES12-8	ES12-5, ES12-10	ES12-6, ES12-8, ES12-9	
Knowledge	20	20	10	50
Skills	20	20	10	50
Weighting	40	40	20	100

Table of HSC Outcomes: English Studies

HSC Course	A student: -
ES12-1	comprehends and responds analytically and imaginatively to a range of texts, including short and extended texts, literary texts and texts from academic, community, workplace and social contexts for a variety of purposes
ES12-2	identifies, uses and assesses strategies to comprehend increasingly complex and sustained written, spoken, visual, multimodal and digital texts that have been composed for different purposes and contexts
ES12-3	accesses, comprehends and uses information to communicate in a variety of ways
ES12-4	composes proficient texts in different forms
ES12-5	develops knowledge, understanding and appreciation of how language is used, identifying and explaining specific language forms and features in texts that convey meaning to different audiences
ES12-6	uses appropriate strategies to compose texts for different modes, media, audiences, contexts and purposes
ES12-7	represents own ideas in critical, interpretive and imaginative texts
ES12-8	understands and explains the relationships between texts
ES12-9	identifies and explores ideas, values, points of view and attitudes expressed in texts, and explains ways in which texts may influence, engage and persuade different audiences
ES12-10	monitors and reflects on own learning and adjusts individual and collaborative processes to develop as a more independent learner

English Standard

FACULTY AN	D SUBJECT NAME:	ENGLISH – English Standard			
Component	Task 1	Task 2	Task 3	Task 4	Total
	Multimodal Task Common Module Texts and Human Experiences (20%)	Analytical Response Module B: Close study of Literature (20%)	Composition and Reflection Module C: Craft of Writing (20%)	HSC Trial Examination Paper 1 Common Module (5%) Paper 2 Module A (25%), B (5%), C (5%)	
	Term 4, Week 9	Term 2, Week 2	Term 3, Week 2	Term 3, Weeks 5-6	
	Outcomes assessed	Outcomes assessed	Outcomes assessed	Outcomes assessed	
	EN12-1, EN12-2, EN12-6, EN12-7	EN12-1, EN12-2, EN12-3, EN12-4, EN12-7	EN12-3, EN12-4, EN12-5, EN12-9,	EN12-1, EN12-3, EN12-5, EN12-6, EN12-8	
Knowledge	10	10	10	20	50
Skills	10	10	10	20	50
Weighting	20	20	20	40	100

Table of HSC Outcomes: English Standard

HSC Course	A student: -
EN12-1	independently responds to and composes complex texts for understanding, interpretation, critical analysis, imaginative expression and pleasure
EN12-2	uses, evaluates and justifies processes, skills and knowledge required to effectively respond to and compose texts in different modes, media and technologies
EN12-3	analyses and uses language forms, features and structures of texts and justifies their appropriateness for purpose, audience and context and explains effects on meaning
EN12-4	adapts and applies knowledge, skills and understanding of language concepts and literary devices into new and different contexts
EN12-5	thinks imaginatively, creatively, interpretively, analytically and discerningly to respond to and compose texts that include considered and detailed information, ideas and arguments
EN12-6	investigates and explains the relationships between texts
EN12-7	explains and evaluates the diverse ways texts can represent personal and public worlds
EN12-8	explains and assesses cultural assumptions in texts and their effects on meaning
EN12-9	reflects on, assesses and monitors own learning and refines individual and collaborative processes as an independent learner

English Advanced

FACULTY AND SUBJECT NAME: ENGLISH – English Advanced					2 UNIT
Component	Task 1	Task 2	Task 3	Task 4	Total
	Multimodal Task Common Module Texts and Human Experiences (20%)	Extended Response Module A: Textual Conversations (20%)	Composition and Reflection Module C: Craft of Writing (20%)	HSC Trial Examination Paper 1 Common Module (5%) Paper 2 Module A (5%), B (25%), C (5%)	
	Term 4, Week 9	Term 2, Week 2	Term 3, Week 2	Term 3, Weeks 5-6	
	Outcomes assessed EA12-1, EA12-2, EA12-6, EA12-7	Outcomes assessed EA12-3, EA12-4, EA12-5, EA12-8	Outcomes assessed EA12-1, EA12-3, EA12-4, EA12-5, EA12-9	Outcomes assessed EA12-2, EA12-5, EA12-6, EA12-7, EA12-8	
Knowledge	10	10	10	20	50
Skills	10	10	10	20	50
Weighting	20	20	20	40	100

Table of HSC Outcomes: English Advanced

HSC Course	A student: -
EA12-1	independently responds to, composes and evaluates a range of complex texts for understanding, interpretation, critical analysis, imaginative expression and pleasure
EA12-2	uses, evaluates and justifies processes, skills and knowledge required to effectively respond to and compose texts in different modes, media and technologies
EA12-3	critically analyses and uses language forms, features and structures of texts justifying appropriateness for specific purposes, audiences and contexts and evaluates their effects on meaning
EA12-4	strategically adapts and applies knowledge, skills and understanding of language concepts and literary devices in new and different contexts
EA12-5	thinks imaginatively, creatively, interpretively, critically and discerningly to respond to, evaluate and compose texts that synthesise complex information, ideas and arguments
EA12-6	investigates and evaluates the relationships between texts
EA12-7	evaluates the diverse ways texts can represent personal and public worlds and recognises how they are valued
EA12-8	explains and evaluates nuanced cultural assumptions and values in texts and their effects on meaning
EA12-9	reflects on, evaluates and monitors own learning and refines individual and collaborative processes as an independent learner

English Extension 1

FACULTY AND SUBJECT NAME: ENGLISH – English Extension 1 Common Module and Elective				
Component	Task 1	Task 2	Task 3	Total
	Imaginative Response and Reflection	Critical Response with Related Text	HSC Trial Examination	
	Term 1, Week 3	Term 2, Week 6	Term 3, Weeks 5-6	
	Outcomes assessed EE12-2, EE12-4, EE12-5	Outcomes assessed EE12-1, EE12-2, EE12-3, EE12-4	Outcomes assessed EE12-2, EE12-3, EE12-4, EE12-5	
Knowledge and understanding of texts and why they are valued	15	20	15	50
Skills in complex analysis, composition and investigation	15	20	15	50
Weighting	30	40	30	100

Table of HSC Outcomes: English Extension 1

HSC Course	A student:-
EE12-1	demonstrates and applies insightful understanding of the dynamic, often subtle, relationship between text, purpose, audience and context, across a range of modes, media and technologies
EE12-2	analyses and experiments with language forms, features and structures of complex texts, discerningly evaluating their effects on meaning for different purposes, audiences and contexts
EE12-3	independently investigates and synthesises critical and creative texts to analyse and evaluate, different ways of valuing texts in order to inform and refine response to and composition of sophisticated texts
EE12-4	critically evaluates how perspectives, including the cultural assumptions and values that underpin those perspectives, are represented in texts
EE12-5	reflects on and evaluates the development of their conceptual understanding and the independent and collaborative writing and creative processes

English Extension 2

FACULTY AND SUBJECT NAME: ENGLISH – English Extension 2					
Component	Task 1	Task 2	Task 3	Total	
	Viva Voce - Oral presentation of major written work in progress (30%)	Literature Review - Research and reflection task (40%)	Critique of Creative Process Reflection and evaluation (30%)		
	Presentation of Major Work Journal	Presentation of Major Work Journal	Presentation of Major Work Journal		
	Term 1, Week 4	Term 2, Week 5	Term 3, Week 1		
	Outcomes assessed	Outcomes assessed	Outcomes assessed		
	EEX12-1, EEX12-4,	EEX12-1, EEX12-2,	EEX12-2, EEX12-3,		
	EEX12-5	EEX12-3, EEX12-4,	EEX12-5		
Skills in extensive independent research	15	20	15	50	
Skills in sustained composition	15	20	15	50	
Weighting	30	40	30	100	

Table of HSC Outcomes: English Extension 2

HSC Course	A student: -
EEX12-1	demonstrates a deep understanding of the dynamic relationships between text, composer, audience and context through the conceptualisation and execution of an extended composition using appropriate mode, medium and technology
EEX12-2	strategically and effectively manipulates language forms and features to create a substantial extended composition for a specific purpose, audience and context
EEX12-3	applies knowledge, understanding and insight, refined through analysis, interpretation, criticism and evaluation of strategically chosen texts, to shape new meaning in an original composition
EEX12-4	undertakes extensive independent investigation to articulate a personal perspective that explores, challenges, speculates or evaluates a significant experience, event or idea
EEX12-5	reflects on and evaluates the composition process and the effectiveness of their own published composition

Exploring Early Childhood

FACULTY AND SUBJECT NAME: PDHPE – Exploring Early Childhood (Non-ATAR)					
Component	Task 1	Task 2	Task 3	Weighting	
	Case Study Child's Toy	Information Report Food and Nutrition	Research Task Young Children and the Media	%	
	Term 4, Week 8	Term 2, Week 6	Term 3, Week 4		
	Outcomes assessed 1.3, 2.2, 2.4	Outcomes assessed 1.2, 1.3, 1.4, 2.1, 2.2, 2.4, 4.1, 6.1, 6.2	Outcomes assessed 2.2, 2.4, 4.1, 6.1		
Knowledge and understanding of course content	15	15	20	50	
Skills in critical thinking, research, analysing and communicating	15	20	15	50	
Total	30	35	35	100	

Table of HSC Outcomes: Exploring Early Childhood

HSC Course	A student: -
1.1	analyses prenatal issues that have an impact on development
1.2	examines major physical, socio-emotional, behavioural, cognitive and language development of young children
1.3	examines the nature of different periods in childhood- infant, toddler, preschool and the early school years
1.4	analyses the ways in which family, community, and culture influence growth and development of young children
1.5	examines the implications for growth and development when a child has special needs
2.1	analyses issues relating to the appropriateness of a range of services for different families
2.2	critically examines factors that influence the social world of young children
2.3	explains the importance of diversity as a positive issue for children and their families
2.4	analyses the role of a range of environmental factors that have an impact on the lives of young children
2.5	examines strategies that promote safe environments
3.1	evaluates strategies that encourage positive behaviour in young children
4.1	demonstrates appropriate communication skills with children and/or adults
4.2	interacts appropriately with children and adults from a wide range of cultural backgrounds
4.3	demonstrates appropriate strategies to resolve group conflict
5.1	analyses and compares information from a variety of sources to develop an understanding of child growth and development
6.1	demonstrates an understanding of decision-making processes
6.2	critically examines all issues including beliefs and values that may influence interactions with others

Food Technology

FACULTY AND SUBJECT NAME: TAS – Food Technology					
Component	Task 1	Task 2	Task 3	Task 4	Weighting
	Food Industry Report Case Study	Food Manufacture Investigation Report	Food Product Development Experiment and Preparation	HSC Trial Examination	%
	Term 4, Week 8	Term 1, Week 11	Term 2, Week 8	Term 3, Weeks 5-6	
	Outcomes assessed	Outcomes assessed	Outcomes assessed	Outcomes assessed	
	H1.2, H1.4, H3.1	H1.1, H4.2	H1.3, H4.1	All outcomes could be assessed	
Knowledge and understanding of course content	10	5	10	15	40
Knowledge and skills in designing, researching, analysing and evaluating	15	0	5	10	30
Skills in experimenting with and preparing food by applying theoretical concepts	0	20	10	0	30
Total	25	25	25	25	100

Table of HSC Outcomes: Food Technology

HSC Course	A student: -
H1.1	explains manufacturing processes and technologies used in the production of food products
H1.2	examines the nature and extent of the Australian food industry
H1.3	justifies processes of food product development and manufacture in terms of market, technological and environmental considerations
H1.4	evaluates the impact of food manufacture on the individual, society and environment
H2.1	evaluates the relationship between food, its production, consumption, promotion and health
H3.1	investigates operations of one organisation within the Australian food industry
H3.2	independently investigates contemporary food issues
H4.1	develops, prepares and presents food using product development processes
H4.2	applies principles of food preservation to extend the life of food and maintain safety
H5.1	develops, realises and evaluates solutions to a range of food situations

Geography

FACULTY AND SUB	FACULTY AND SUBJECT NAME: HSIE – Geography				
Component	Task 1	Task 2	Task 3	Task 4	Weighting
	Research Task Global Sustainability	Fieldwork Report Ecosystems and Biodiversity	In Class Task Rural and Urban Places	Trial HSC Examination All topics	%
	Term 4, Week 10	Term 1, Week 10	Term 2, Week 10	Term 3, Weeks 5-6	
	Outcomes assessed	Outcomes assessed	Outcomes assessed	Outcomes assessed	
	GE-12-02, GE-12-03,	GE-12-04, GE-12-05,	GE-12-01, GE-12-02,	All	
	GE-12-04, GE-12-09	GE-12-06, GE-12-07	GE-12-05, GE-12-08		
Knowledge and understanding of course content	5	10	10	15	40
Geographical skills and tools	5	5	5	5	20
Geographical inquiry and research, including fieldwork	5	5	5	5	20
Communication of geographical information, ideas and issues in appropriate forms	5	5	5	5	20
Task Total	20	25	25	30	100

Table of HSC Outcomes: Geography HSC

GE-12-01	analyses rural and urban places, ecosystems, global biodiversity and economic activity, for their characteristics, spatial patterns, interactions, and nature and extent of change over time
GE-12-02	analyses geographical processes and influences, at a range of scales, that form and transform places and environments
GE-12-03	assesses geographical opportunities and challenges and the role of varying perspectives and responses in their management
GE-12-04	evaluates responses and management strategies, at a range of scales, for sustainability
GE-12-05	synthesises and evaluates relevant geographical information from a variety of sources
GE-12-06	justifies geographical methods used in geographical inquiry and their relevance in the contemporary world
GE-12-07	selects and applies geographical inquiry skills and tools, including spatial technologies, fieldwork and ethical practices, to investigate places and environments
GE-12-08	applies mathematical ideas and techniques to analyse complex geographical data
GE-12-09	communicates and applies geographical understanding, using geographical knowledge, concepts, terms and tools, in appropriate forms

History Extension

FACULTY AND SUBJECT NAME: HSIE – History Extension					
Component	Task 1	Task 2	Task 3	Weighting	
	Historical Project: Historical Process (Proposal, log, annotated sources)	Historical Project Essay	Trial HSC Examination	%	
	Term 1, Week 10	Term 3, Week 7	Term 3, Weeks 5-6		
	Outcomes assessed HE12-1, HE12-2	Outcomes assessed HE12-1, HE12-2,	Outcomes assessed HE12-1		
	·	HE12-3, HE12-4			
Knowledge and understanding of significant historical ideas and processes		10	30	40	
Skills in designing, undertaking and communicating historical inquiry and analysis	30	30		60	
Total %	30	40	30	100	

Table of HSC Outcomes: History Extension

HSC Course	A student: -
HE12-1	analyses and evaluates different approaches to history and the complexity of factors that shape historical interpretations
HE12-2	plans, conducts and presents a substantial historical investigation involving analysis, synthesis and evaluation of information from historical sources of differing perspectives and historical approaches
HE12-3	communicates through detailed, well-structured texts to explain, argue, discuss, analyse and evaluate historical issues
HE12-4	constructs an historical position about an area of historical inquiry, and discusses and challenges other positions

Hospitality - Food and Beverage - VET

Hospitality

RTO - Department of Education - 90333, 90222, 90072, 90162



Qualification: 1BSIT20322 Certificate II in Hospitality

Cohort 2024 - 2025

Training Package SIT Tourism, Travel and Hospitality

School Name: Orange High School

Assessment Schedule Year 12 - 2025

Assessment Tasks for SIT20322 Certificate II in Hospitality		Task 3 The hospitality industry		Task 4 Beverage making 101	
Ongoing assessment of skills and knowledge is collected throughout the course and forms part of the evidence of competence of students.		Week	11	Week	7
Code	Unit of Competency	161111	1	Tellii	3
SITHIND006	Source and use information on the hospitality industry		X		
SITHFAB024	Prepare and serve non-alcoholic beverages				Χ
SITHFAB025	Prepare and serve espresso coffee				Χ
SITHFAB027	Serve food and beverages				Χ
BSBTWK201	Work effectively with others				Χ
SITHIND007	Use hospitality skills effectively				X

HSC TRIAL EXAM					
Week	5/6				
Term	3				

Depending on the achievement of units of competency, the possible qualification outcome is a 1BSIT20322 Certificate II in Hospitality.

For students sitting the optional HSC exam, an estimated mark is required. This mark is to be an estimate of likely performance in the HSC examination and will reflect each student's achievement of tasks similar to the HSC examination, such as a trial HSC examination.

The assessment components in this course are competency based. Students must demonstrate they have gained the knowledge and skills of each unit of competency, to industry standards. Competency assessment is graded as "not yet competent" or "competent". In some cases, other descriptive words may be used leading up to "competent".

^{*} Examinable units to be confirmed by teacher.

Industrial Technology – Metals and Engineering

FACULTY AND SUBJECT NAME: TAS – Industrial Technology – Metals and Engineering					2 UNIT
Component	Task 1	Task 2	Task 3	Task 4	Weighting
	Major Project Folio	Industry Study Report	Major Project Folio	HSC Trial Examination	%
	Design, management and communication		Development and production		
	Term 4, Week 8	Term 1, Week 10	Term 3, Week 2	Term 3, Weeks 5-6	
	Outcomes assessed	Outcomes assessed	Outcomes assessed	Outcomes assessed	
	H3.1, H3.2, H3.3, H5.1	H3.2, H4.3, H5.2, H6.1	H2.1, H3.3, H4.1, H5.1, H5.2, H6.2	H1.1, H1.2, H1.3, H3.1, H4.3, H6.1, H7.1, H7.2	
Knowledge and understanding of course content	10	5	5	20	40
Knowledge and skills in the design, management, communication and production of a major project	25	10	15	10	60
Total	35	15	20	30	100

Table of HSC Outcomes: Industrial Technology – Metals and Engineering

Outcomes	A student: -
H1.1	investigates industry through the study of businesses in one focus area
H1.2	identifies appropriate equipment, production and manufacturing techniques and describes the impact of new and developing technologies in industry
H2.1	demonstrates proficiency in the use of safe working practices and workshop equipment maintenance techniques
H3.1	is skilled in sketching, producing and interpreting drawings
H3.2	selects and applies appropriate research and problem-solving skills
H3.3	applies design principles effectively through the production of projects
H4.1	demonstrates competency in practical skills appropriate to the major project
H4.2	explores the need to outsource appropriate expertise where necessary to complement personal practical skills
H4.3	critically applies knowledge and skills related to properties and characteristics of materials/components
H5.1	selects and uses communication and information processing skills
H5.2	examines and applies appropriate documentation techniques to project management
H6.1	evaluates the characteristics of quality manufactured products
H6.2	applies the principals of quality and quality control
H7.1	evaluates the impact of the focus area industry on the social and physical environment
H7.2	analyses the impact of existing, new and emerging technologies of the focus industry on society and the environment

Industrial Technology – Timber and Furniture

FACULTY AND SUE	FACULTY AND SUBJECT NAME: TAS – Industrial Technology – Timber and Furniture					
Component	Task 1	Task 2	Task 3	Task 4	Weighting	
	Major Project Folio	Industry Study Report	Major Project Folio	HSC Trial Examination	%	
	Design, management and communication		Development and production			
	Term 4, Week 8	Term 1, Week 10	Term 3, Week 2	Term 3, Weeks 5-6		
	Outcomes assessed	Outcomes assessed	Outcomes assessed	Outcomes assessed		
	H3.1, H3.2, H3.3, H5.1	H3.2, H4.3, H5.2, H6.1	H2.1, H3.3, H4.1, H5.1, H5.2, H6.2	H1.1, H1.2, H1.3, H3.1, H4.3, H6.1, H7.1, H7.2		
Knowledge and understanding of course content	10	5	5	20	40	
Knowledge and skills in the design, management, communication and production of a major project	25	10	15	10	60	
Total	35	15	20	30	100	

Table of HSC Outcomes: Industrial Technology – Timber and Furniture

Outcomes	A student: -
H1.1	investigates industry through the study of businesses in one focus area
H1.2	identifies appropriate equipment, production and manufacturing techniques and describes the impact of new and developing technologies in industry
H2.1	demonstrates proficiency in the use of safe working practices and workshop equipment maintenance techniques
H3.1	is skilled in sketching, producing and interpreting drawings
H3.2	selects and applies appropriate research and problem-solving skills
H3.3	applies design principles effectively through the production of projects
H4.1	demonstrates competency in practical skills appropriate to the major project
H4.2	explores the need to outsource appropriate expertise where necessary to complement personal practical skills
H4.3	critically applies knowledge and skills related to properties and characteristics of materials/components
H5.1	selects and uses communication and information processing skills
H5.2	examines and applies appropriate documentation techniques to project management
H6.1	evaluates the characteristics of quality manufactured products
H6.2	applies the principals of quality and quality control
H7.1	evaluates the impact of the focus area industry on the social and physical environment
H7.2	analyses the impact of existing, new and emerging technologies of the focus industry on society and the environment

Investigating Science

FACULTY AND SUBJECT NAME: SCIENCE – Investigating Science				
Component	Task 1	Task 2	Task 3	Weighting
	First-hand Investigation Practical Report	Second-hand Investigation Depth Study and Applications	HSC Trial Examination	%
	Term 1, Week 7	Term 2, Week 7	Term 3, Weeks 5-6	
	Outcomes assessed INS12-1, INS12-2, INS12-3, INS12-5, INS12-12	Outcomes assessed INS12-1, INS12-2, INS12-4, INS12-7, INS12-12, INS12-13, INS12-14, INS12-15	Outcomes assessed INS12-1, INS12-2, INS12-3, INS12-4, INS12-5, INS12-6, INS12-7, INS12-12, INS12-13, INS12-14, INS12-15	
Knowledge and understanding	10	10	20	40
Skills in working scientifically	25	25	10	60
Total	35	35	30	100

The components and weighting for Year 12 are Mandatory

Component	Weighting %
Skills in working scientifically	60
Knowledge and understanding of course content	40
	100

Table of HSC Outcomes: Investigating Science

HSC Course	A student: -
INS12-1	develops and evaluates questions and hypotheses for scientific investigation
INS12-2	designs and evaluates investigations in order to obtain primary and secondary data and information
INS12-3	conducts investigations to collect valid and reliable primary and secondary data and information
INS12-4	selects and processes appropriate qualitative and quantitative data and information using a range of appropriate media
INS15- 5	analyses and evaluates primary and secondary data and information
INS12-6	solves scientific problems using primary and secondary data, critical thinking skills and scientific processes
INS12-7	communicates scientific understanding using suitable language and terminology for a specific audience or purpose
INS12-12	develops and evaluates the process of undertaking scientific investigations
INS12-13	describes and explains how science drives the development of technologies
INS12-14	uses evidence-based analysis in a scientific investigation to support or refute a hypothesis
INS12-15	evaluates the implications of ethical, social, economic and political influences on science

Legal Studies

FACULTY AND SUBJECT NAME: HSIE – Legal Studies				2 UNIT	
Component	Task 1	Task 2	Task 3	Task 4	Weighting
	Crime Written Response	Human Rights Topic test	Additional Focus Area #1 Research task	HSC Trial Examination	%
	Term 4, Week 7	Term 1, Week 10	Term 2, Week 9	Term 3, Weeks 5-6	
	Outcomes assessed	Outcomes assessed	Outcomes assessed	Outcomes assessed	
	H1, H2, H4, H5, H6, H7, H8, H9	H3, H4, H5, H6, H7, H8, H9, H10	H2, H3, H4, H5, H6, H7, H8, H9	H2, H3, H4, H5, H6, H9, H10	
Knowledge and understanding of content course	10	20	10	20	60
Inquiry and research	5	5	10	0	20
Communication of Legal Studies information, issues and ideas in appropriate forms	10	0	0	10	20
Total	25	25	20	30	100

Table of HSC Outcomes: Legal Studies

HSC Course	A student: -
H1	identifies and applies legal concepts and terminology
H2	describes and explains key features of and the relationship between Australian and international law
Н3	analyses the operation of domestic and international legal systems
H4	evaluates the effectiveness of the legal system in addressing issues
H5	explains the role of law in encouraging cooperation and resolving conflict, as well as initiating and responding to change
Н6	assesses the nature of the interrelationship between the legal system and society
H7	evaluates the effectiveness of the law in achieving justice
Н8	locates, selects, organises, synthesises and analyses legal information from a variety of sources including legislation, cases, media, international instruments and documents
Н9	communicates legal information using well-structured and logical arguments
H10	identifies and applies legal concepts and terminology

Mathematics Numeracy

FACULTY AND SUBJECT NAME: MATHEMATICS – Mathematics Numeracy (Non-ATAR)				2 UNIT	
Component	Task 1	Task 2	Task 3	Task 4	Weighting
	Assignment	Assignment	Assignment	Assignment	%
	Term 4, Week 7	Term 1, Week 8	Term 2, Week 5	Term 3, Week 4	
	Outcomes assessed	Outcomes assessed	Outcomes assessed	Outcomes assessed	
	Any or all of the following:				
	N6-1.1, N6-1.2, N6-1.3, N6-2.1, N6-2.2, N6-2.3,				
	N6-2.4, N6-2.5, N6-3.1, N6-3.2	N6-2.4, N6-2.5, N6-3.1, N6-3.2	N6-2.4, N6-2.5, N6-3.1, N6-3.2	N6-2.4, N6-2.5, N6-3.1, N6-3.2	
Knowledge and understanding	12.5	12.5	12.5	12.5	50
Skills	12.5	12.5	12.5	12.5	50
Total %	25	25	25	25	100

Table of Outcomes: Numeracy

Course	A student: -
N6-1.1	recognises and applies functional numeracy concepts in practical situations, including personal and community, workplace and employment, and education and training contexts
N6-1.2	applies numerical reasoning and mathematical thinking to clarify, efficiently solve and communicate solutions to problems
N6-1.3	determines whether an estimate or an answer is reasonable in the context of a problem, evaluates results and communicates conclusions
N6-2.1	chooses and applies appropriate operations with whole numbers, familiar fractions and decimals, percentages, rates and ratios to analyse and solve everyday problems
N6-2.2	chooses and applies efficient strategies to analyse and solve everyday problems involving metric relationships, distance and length, area, volume, time, mass, capacity and temperature
N6-2.3	chooses and applies efficient strategies to analyse and solve everyday problems involving data, graphs, tables, statistics and probability
N6-2.4	chooses and applies efficient strategies to analyse and solve everyday problems involving money and finance
N6-2.5	chooses and applies efficient strategies to analyse and solve everyday problems involving location, space and design
N6-3.1	chooses and uses appropriate technology to access, organize and interpret information in a range of practical personal and community, workplace and employment, and education and training contexts
N6-3.2	chooses and uses appropriate technology to analyse and solve problems, represent information and communicate solutions in a range of practical contexts

Mathematics Standard 1

FACULTY AND SU	FACULTY AND SUBJECT NAME: MATHEMATICS – Mathematics Standard 1				2 UNIT
Component	Component Task 1 Task 2 Task 3 Task 4			Task 4	Weighting
	Assignment	In Class task with notes	Assignment	HSC Trial Examination	%
	Term 4, Week 7	Term 1, Week 8	Term 2, Week 5	Term 3, Weeks 5-6	
	Outcomes assessed	Outcomes assessed	Outcomes assessed	Outcomes assessed	
	MS1-12-5,	MS1-12-4,	MS1-12-2,	MS1-12-1, MS1-12-2,	
	MS1-12-9,	MS1-12-5,	MS1-12-6,	MS1-12-3, MS1-12-4,	
	MS1-12-10	MS1-12-8,	MS1-12-9,	MS1-12-5, MS1-12-6,	
		MS1-12-9,	MS1-12-10	MS1-12-7, MS1-12-8,	
		MS1-12-10		MS1-12-9, MS1-12-10	
Understanding, fluency and communication	10	13	12	15	50
Problem solving, reasoning and justification	10	12	13	15	50
Total	20	25	25	30	100

Table of HSC Outcomes: Mathematics Standard 1

HSC Course	A student: -
MS1-12-1	uses algebraic and graphical techniques to evaluate and construct arguments in a range of familiar and unfamiliar contexts
MS1-12-2	analyses representations of data in order to make predictions and draw conclusions
MS1-12-3	interprets the results of measurements and calculations and makes judgments about their reasonableness
MS1-12-4	analyses simple two-dimensional and three-dimensional models to solve practical problems
MS1-12-5	makes informed decisions about financial situations likely to be encountered post-school
MS1-12-6	represents the relationships between changing quantities in algebraic and graphical forms
MS1-12-7	solves problems requiring statistical processes
MS1-12-8	applies network techniques to solve network problems
MS1-12-9	chooses and uses appropriate technology effectively and recognizes appropriate times for such use
MS1-12-10	uses mathematical argument and reasoning to evaluate conclusions, communicating a position clearly to others

Mathematics Standard 2

FACULTY AND S	FACULTY AND SUBJECT NAME: MATHEMATICS – Mathematics Standard 2				2 UNIT
Component	Task 1	Task 2	Task 3	Task 4	Weighting
	Assignment	In Class task with notes	Assignment	HSC Trial Examination	%
	Term 4, Week 7	Term 1, Week 8	Term 2, Week 5	Term 3, Weeks 5-6	
	Outcomes assessed	Outcomes assessed	Outcomes assessed	Outcomes assessed	
	MS2-12-5, MS2-12-9, MS2-12-10	MS2-12-1, MS2-12-3, MS2-12-4, MS2-12-5, MS2-12-7, MS2-12-9, MS2-12-10	MS2-12-6, MS2-12-7, MS2-12-9, MS2-12-10	MS2-12-1, MS2-12-2, MS2-12-3, MS2-12-4, MS2-12-5, MS2-12-6, MS2-12-7, MS2-12-8, MS2-12-9, MS2-12-10	
Understanding, fluency and communication	10	13	12	15	50
Problem solving, reasoning and justification	10	12	13	15	50
Total	20	25	25	30	100

Table of HSC Outcomes: Mathematics Standard 2

HSC Course	A student: -	
MS2-12-1	uses algebraic and graphical techniques to critically evaluate and construct arguments in a range of familiar and unfamiliar contexts	
MS2-12-2	analyses representations of data in order to make inferences, predictions and draw conclusions	
MS2-12-3	interprets the results of measurements and calculations and makes judgements about their reasonableness, including the degree of accuracy and the conversion of units where appropriate	
MS2-12-4	analyses two-dimensional and three-dimensional models to solve practical problems	
MS2-12-5	makes informed decisions about financial situations including annuities and loan repayments	
MS2-12-6	solves problems by representing the relationships between changing quantities in algebraic and graphical forms	
MS2-12-7	solves problems requiring statistical processes, including the use of the normal distribution and the correlation of bivariate data	
MS2-12-8	solves problems using networks to model decision-making in practical problems	
MS2-12-9	chooses and uses appropriate technology effectively in a range of contexts, and applies critical thinking to recognize appropriate times and methods for such use	
MS2-12-10	uses mathematical argument and reasoning to evaluate conclusions, communicating a position clearly to others and justifying a response	

Mathematics Advanced

FACULTY AND S	FACULTY AND SUBJECT NAME: MATHEMATICS – Mathematics Advanced				
Component	mponent Task 1 Task 2 Task 3 Task 4				Weighting
	Assignment	In Class task with notes	Assignment	HSC Trial Examination	%
	Term 4, Week 7	Term 1, Week 8	Term 2, Week 6	Term 3, Weeks 5-6	
	Outcomes assessed MA12-2, MA12-4, MA12-9, MA12-10	Outcomes assessed MA12-1, MA12-3, MA12-5, MA12-6, MA12-9, MA12-10	Outcomes assessed MA12-8, MA12-9, MA12-10	Outcomes assessed MA12-1 to MA12-10	
Understanding, fluency and communication	10	13	12	15	50
Problem solving, reasoning and justification	10	12	13	15	50
Total	20	25	25	30	100

Table of HSC Outcomes: Mathematics Advanced

HSC Course	A student: -				
MA12-1	uses detailed algebraic and graphical techniques to critically construct, model and evaluate arguments in a range of familiar and unfamiliar contexts				
MA12-2	models and solves problems and makes informed decisions about financial situations using mathematical reasoning and techniques				
MA12-3	applies calculus techniques to model and solve problems				
MA12-4	applies the concepts and techniques of arithmetic and geometric sequences and series in the solution of problems				
MA12-5	applies the concepts and techniques of periodic functions in the solution of problems involving trigonometric graphs				
MA12-6	applies appropriate differentiation methods to solve problems				
MA12-7	applies the concepts and techniques of indefinite and definite integrals in the solution of problems				
MA12-8	solves problems using appropriate statistical processes				
MA12-9	chooses and uses appropriate technology effectively in a range of contexts, models and applies critical thinking to recognise appropriate times for such use				
MA12-10	constructs arguments to prove and justify results and provides reasoning to support conclusions which are appropriate to the context				

Mathematics Extension 1

FACULTY AND SU	FACULTY AND SUBJECT NAME: MATHEMATICS – Mathematics Extension 1				
Component	Task 1	Task 2	Task 3	Task 4	Weighting
	Assignment	In Class task with notes	Assignment	HSC Trial Examination	%
	Term 4, Week 8	Term 1, Week 9	Term 2, Week 7	Term 3, Weeks 5-6	
	Outcomes assessed	Outcomes assessed	Outcomes assessed	Outcomes assessed	
	ME12-1, ME12-2, ME12-6, ME12-7	ME11-1 to ME11-7 ME12-1, ME12-2, ME12-3, ME12-4, ME12-7	ME12-1, ME12-4, ME12-5, ME12-6, ME12-7	ME11-1 to ME11-7 ME12-1 to ME12-7	
Understanding, fluency and communication	10	13	12	15	50
Problem solving, reasoning and justification	10	12	13	15	50
Total	20	25	25	30	100

Table of HSC Outcomes: Mathematics Extension 1

HSC Course	A student: -
ME11-1	uses algebraic and graphical concepts in the modelling and solving of problems involving functions and their inverses
ME11-2	manipulates algebraic expressions and graphical functions to solve problems
ME11-3	applies concepts and techniques of inverse trigonometric functions and simplifying expressions involving compound angles in the solution of problems
ME11-4	applies understanding of the concept of a derivative in the solution of problems, including rates of change, exponential growth and decay and related rates of change
ME11-5	uses concepts of permutations and combinations to solve problems involving counting or ordering
ME11-6	uses appropriate technology to investigate, organise and interpret information to solve problems in a range of contexts
ME11-7	communicates making comprehensive use of mathematical language, notation, diagrams and graphs
ME12-1	applies techniques involving proof or calculus to model and solve problems
ME12-2	applies concepts and techniques involving vectors and projectiles to solve problems
ME12-3	applies advanced concepts and techniques in simplifying expressions involving compound angles and solving trigonometric equations
ME12-4	uses calculus in the solution of applied problems, including differential equations and volumes of solids of revolution
ME12-5	applies appropriate statistical processes to present, analyse and interpret data
ME12-6	chooses and uses appropriate technology to solve problems in a range of contexts
ME12-7	evaluates and justifies conclusions, communicating a position clearly in appropriate mathematical forms

Mathematics Extension 2

FACULTY AND SU	BJECT NAME: MATI	HEMATICS – Mathen	natics Extension 2		1 UNIT
Component	Task 1	Task 2	Task 3	Task 4	Weighting
	Assignment	In Class task with notes	Assignment	HSC Trial Examination	%
	Term 4, Week 9	Term 1, Week 10	Term 2, Week 9	Term 3, Weeks 5-6	
	Outcomes assessed	Outcomes assessed	Outcomes assessed	Outcomes assessed	
	MEX12-1, MEX12-2, MEX12-4, MEX12-7, MEX12-8	MEX12-2, MEX12-3, MEX12-4, MEX12-7, MEX12-8	MEX12-1, MEX12-2, MEX12-5, MEX12-7, MEX12-8	MEX12-1 to MEX12-8	
Understanding, fluency and communication	10	13	12	15	50
Problem solving, reasoning and justification	10	12	13	15	50
Total	20	25	25	30	100

Table of HSC Outcomes: Mathematics Extension 2

HSC Course	A student: -				
MEX12-1	understands and uses different representations of numbers and functions to model, prove results and find solutions to problems in a variety of contexts				
MEX12-2	chooses appropriate strategies to construct arguments and proofs in both practical and abstract settings				
MEX12-3	uses vectors to model and solve problems in two and three dimensions				
MEX12-4	uses the relationship between algebraic and geometric representations of complex numbers and complex number techniques to prove results, model and solve problems				
MEX12-5	applies techniques of integration to structured and unstructured problems				
MEX12-6	uses mechanics to model and solve practical problems				
MEX12-7	applies various mathematical techniques and concepts to model and solve structured, unstructured and multi-step problems				
MEX12-8	communicates and justifies abstract ideas and relationships using appropriate language, notation and logical argument				

Modern History

FACULTY AND SU	IBJECT NAME: HSIE	– Modern History			2 UNIT
Component	Task 1	Task 2	Task 3	Task 4	Weighting
	Research and Written Task Power and Authority in the	Historical Analysis and Written Response	In Class Response Peace and Conflict	HSC Trial Examination All units	%
	Modern World 1919–1946	National Studies			
	Term 4, Week 8	Term 1, Week 9	Term 2, Week 8	Term 3, Weeks 5-6	
	Outcomes assessed MH12-3, MH12-4, MH12-6, MH12-7, MH12-9	Outcomes assessed MH12-2, MH12-3, MH12-4, MH12-5, MH12-8, MH12-9	Outcomes assessed MH12-2, MH12-5, MH12-7, MH12-8,	Outcomes assessed MH12-3, MH12-4, MH12-5, MH12-7, MH12-9	
Knowledge and understanding of course content	5	10	10	15	40
Historical skills in the analysis and evaluation of sources and interpretations		5	5	10	20
Historical inquiry and research	10	5	5		20
Communication of historical understanding in appropriate forms	5	5	5	5	20
Total	20	25	25	30	100

Table of HSC Outcomes: Modern History

MH12-1	Accounts for the nature of continuity and change in the modern world
MH12-2	Proposes arguments about the varying causes and effects of events and developments
MH12-3	Evaluates the role of historical features, individuals, groups and ideas in shaping the past
MH12-4	Analyses the different perspectives of individuals and groups in their historical context
MH12-5	Assesses the significance of historical features, people, ideas, movements, events and developments of the modern world
MH12-6	Analyses and interprets different types of sources for evidence to support an historical account or argument
MH12-7	Discusses and evaluates differing interpretations and representations of the past
MH12-8	Plans and conducts historical investigations and presents reasoned conclusions, using relevant evidence from a range of sources
MH12-9	Communicates historical understanding, using historical knowledge, concepts and terms, in appropriate and well-structured forms

Music 1

FACULTY AND	SUBJECT NAME: CAP	A – Music 1			2 UNIT
Component	Task 1	Task 2	Task 3	Task 4	Weighting
	Composition Portfolio and Aural Analysis Topic 1 Submission of composition or arrangement, aural analysis of composition with reference to concepts of music relevant to the chosen topic.	Presentation of Performance and Viva Voce Topic 2 Solo or ensemble performance and in–class viva voce based on performance repertoire.	Presentation or Submission: Elective Option for Topics 1 and 2 Presentation of performance and/or composition portfolio and/or musicology outline and viva voce.	tion for and 2 ion of e and/or ition on oldine outline Examination Aural Skills Examination Presentation of elective performance or elective composition	%
	Term 4, Week 8	Term 1, Week 8	Term 2, Week 8	Term 3, Weeks 5-6	
	Outcomes assessed H2, H4, H5, H6, H7, H8	Outcomes assessed H1, H2, H4, H5, H6	Outcomes assessed H1-8*	Outcomes assessed H1-8*	
Performance		10			10
Composition	10				10
Musicology		10			10
Aural	10			15	25
Electives			30	15	45
Total %	20	20	30	30	100

^{*} Teachers will select appropriate outcomes based on Elective options selected by each student

Table of HSC Outcomes: Music 1

OUTCOMES	Through activities in performance, composition, musicology and aural a student: -				
H1	performs stylistically, music that is characteristic of topics studied, both as a soloist and as a member of an ensemble				
H2	reads, interprets, discusses and analyses simple musical scores that are characteristic of the topics studied				
Н3	improvises and composes music using the range of concepts for familiar sound sources reflecting the cultural and historical contexts studied				
H4	articulates an aural understanding of musical concepts and their relationships in a wide variety of musical styles				
H5	critically evaluates and discusses performances and compositions				
Н6	critically evaluates and discusses the use of the concepts of music in works representative of the topics studied and through wide listening				
H7	understands the capabilities of performing media, incorporates technologies into composition and performance as appropriate to the topics studied				
Н8	identifies, recognises, experiments with, and discusses the use and effects of technology in music				
Н9	performs as a means of self-expression and communication				
H10	demonstrates a willingness to participate in performance, composition, musicology and aural activities				
H11	demonstrates a willingness to accept and use constructive criticism				

PD/H/PE

FACULTY AND SUB	JECT NAME: PDH	PE – Personal Develo	pment/Health/Phy	sical Education	2 UNIT
Component	Task 1	Task 2	Task 3	Task 4	Weighting
	Core 1 Research project	Core 2 Report and analysis	Sports Med Research task	HSC Trial Examination	%
	Term 4, Week 9	Term 1, Week 10	Term 2, Week 9	Term 3, Weeks 5-6	
	Outcomes assessed H1, H2, H4, H5	Outcomes assessed H7, H8, H9, H10, H11	Outcomes assessed H7, H8, H9, H10, H11	Outcomes assessed H1, H2, H3, H4, H5, H7, H8, H9, H10, H14, H15, H17	
Knowledge and understanding of course content	5	10	5	20	40
Skills in critical thinking, research, analysing and communicating	20	15	15	10	60
Total	25	25	20	30	100

Table of HSC Outcomes: Personal Development/Health/Physical Education

	A student: -
H1	describes the nature, and justifies the choice, of Australia's health priorities
H2	analyses and explains the health status of Australians in terms of current trends and groups most at risk
Н3	analyses the determinants of health and health inequities
H4	argues the case for health promotion based on the Ottawa Charter
H5	explains the different roles and responsibilities of individuals, communities and governments in addressing Australia's health priorities
Н6	demonstrates a range of personal health skills that enables them to promote and maintain health
H7	explains the relationship between physiology and movement potential
Н8	explains how a variety of training approaches and other interventions enhance performance and safety in physical activity
Н9	explains how movement skill is acquired and appraised
H10	designs and implements training plans to improve performance
H11	designs psychological strategies and nutritional plans in response to individual performance needs
H12	analyses the influence of socio-cultural factors on the way people participate in and value physical activity and sport
H13	selects and applies strategies for the management of injuries and the promotion of safety in sport and physical activity
H14	argues the benefits of health-promoting actions and choices that promote social justice
H15	critically analyses key issues affecting the health of Australians and proposes ways of working towards better health for all
H16	devises methods of gathering, interpreting and communicating information about health and physical activity concepts
H17	selects appropriate options and formulates strategies based on a critical analysis of the factors that affect performance and safe participation

Physics

FACULTY AND SUBJECT NAME: SCIENCE – Physics				2 UNIT
Component	Task 1	Task 2	Task 3	Weighting
	Practical assessment	Depth Study Research assessment	HSC Trial Examination	%
	Term 4, Week 8	Term 2, Week 5	Term 3, Weeks 5-6	
	Outcomes assessed PHY12-1, PHY12-2, PHY12-3, PHY12-5, PHY12-6, PHY12-12	Outcomes assessed PHY12-1, PHY12-4, PHY12-5, PHY12-6, PHY12-7, PHY12-15	Outcomes assessed PHY12-1, PHY12-2, PHY12-3, PHY12-4, PHY12-5, PHY12-6, PHY12-7, PHY12-12, PHY12-13, PHY12-14, PHY12-15	
Knowledge and understanding	5	15	20	40
Skills in working scientifically	30	20	10	60
Total	35	35	30	100

The components and weighting for Year 12 are mandatory

Component	Weighting %
Skills in working scientifically	60
Knowledge and understanding of course content	40
	100

Table of HSC Outcomes: Physics

HSC Course	A student: -
PHY12-1	develops and evaluates questions and hypotheses for scientific investigation
PHY12-2	designs and evaluates investigations in order to obtain primary and secondary data and information
PHY12-3	conducts investigations to collect valid and reliable primary and secondary data and information
PHY12-4	selects and processes appropriate qualitative and quantitative data and information using a range of appropriate media
PHY12-5	analyses and evaluates primary and secondary data and information
PHY12-6	solves scientific problems using primary and secondary data, critical thinking skills and scientific processes
PHY12-7	communicates scientific understanding using suitable language and terminology for a specific audience or purpose
PHY12-12	describes and analyses qualitatively and quantitatively circular motion and motion in a gravitational field, in particular, the projectile motion of particles
PHY12-13	explains and analyses the electric and magnetic interactions due to charged particles and currents and evaluates their effect both qualitatively and quantitatively
PHY12-14	describes and analyses evidence for the properties of light and evaluates the implications of this evidence for modern theories of physics in the contemporary world
PHY12-15	explains and analyses the evidence supporting the relationship between astronomical events and the nucleosynthesis of atoms and relates these to the development of the current model of the atom

Science Extension

FACULTY AND SUBJECT NAME: SCIENCE – Science Extension				1 UNIT
Component Task 1		Task 2	Task 3	Weighting
	Research proposal and Progress Report	Statistical Case Study	Scientific Research Report	%
	Term 1, Week 6	Term 2, Week 9	Term 3, Week 2	
	Outcomes assessed SE-1, SE-3	Outcomes assessed SE-3, SE-4, SE-5	Outcomes assessed SE-6, SE-7	
Communicating scientifically	10	10 N/A 20		30
Gathering, recording, analysing and evaluating data	10	10	10	30
Application of scientific research	10	20	10	40
Total	30	30	40	100

The components and weighting for Year 12 are mandatory

Component	Weighting %
Communicating scientifically	30
Gathering, recording, analysing and evaluating data	30
Application of scientific research	40
	100

Table of HSC Outcomes: Science Extension

HSC Course	A student: -
SE-1	refines and applies the Working Scientifically processes in relation to scientific
SE-2	analyses historic and cultural observations, ethical considerations and philosophical arguments involved in the development of scientific knowledge and scientific methods of inquiry
SE-3	interrogates relevant and valid peer-reviewed scientific research to develop a scientific research question, hypothesis, proposal and plan
SE-4	uses statistical applications, mathematical processes and/or modelling to gather, process, analyse and represent reliable and valid data sets
SE-5	analyses and applies the processes used in reliable and valid scientific research to solve complex scientific problems and inform further research
SE-6	analyses and reports on a contemporary issue or an application of science informed by primary or secondary-sourced data, or both, in relation to relevant publicly available data sets
SE-7	communicates analysis of an argument or conclusion incorporating appropriate scientific language and referencing techniques in a scientific report

Society and Culture

FACULTY AND SUBJE	FACULTY AND SUBJECT NAME: HSIE – Society and Culture				2 UNIT
Component	Task 1	Task 2	Task 3	Task 4	Weighting
	Research Report	Research Essay	Research Task/Essay	HSC Trial Examination	%
	Term 4, Week 9	Term 1, Week 10	Term 2, Week 8	Term 3, Weeks 5-6	
	Outcomes assessed	Outcomes assessed	Outcomes assessed	Outcomes assessed	
	H1, H3, H4, H6, H7, H10	H2, H4, H5, H8	H2, H3, H7, H10	H1, H2, H3, H4, H5, H6, H7, H8, H9, H10	
Knowledge and understanding of the course content		10	10	30	50
Application and evaluation of social and cultural research methods	10	20			30
Communication of information, ideas and issues in appropriate forms	10		10		20
Total	20	30	20	30	100

Table of HSC Outcomes: Society and Culture

HSC Course	A student: -
H1	evaluates and effectively applies social and cultural concepts
H2	explains the development of personal, social and cultural identity
Н3	analyses relationships and interactions within and between social and cultural groups
H4	assesses the interaction of personal experience and public knowledge in the development of social and cultural literacy
H5	analyses continuity and change and their influence on personal and social futures
Н6	evaluates social and cultural research methods for appropriateness to specific research
H7	selects, organises, synthesises and analyses information from a variety of sources for usefulness, validity and bias
Н8	uses planning and review strategies to conduct ethical social and cultural research that is appropriate for tasks ranging from the simple to the complex
Н9	applies complex course language and concepts appropriate for a range of audiences and contexts
H10	communicates complex information, ideas and issues using appropriate written, oral and graphic forms

Sport Lifestyle and Recreation Studies

FACULTY AND SUBJECT NAME: PDHPE – Sport Lifestyle and Recreation Studies (Non-ATAR)				2 UNIT	
Component	Task 1	Task 2	Task 3	Task 4	Weighting
	Resistance Training Program Design	Practical Test Games Sports Applications	Report	Individual Games and Skills Application Assessment	%
	Term 4, Week 10	Term 1, Week 8	Term 2, Week 8	Term 3, Week 7	
	Outcomes assessed	Outcomes assessed	Outcomes assessed	Outcomes assessed	
	1.2, 2.1, 2.3, 2.5, 3.2, 3.3, 4.4	1.1, 1.3, 2.1, 3.1, 3.2, 4.1, 4.4	1.1, 1.3, 1.4, 2.3, 3.6, 4.1, 4.2, 4.4	1.1, 1.3, 2.1, 3.1, 3.2, 4.1, 4.4	
Knowledge and understanding of the course content	15	15	10	10	50
Skills in critical thinking, research, analysing and communicating	10	10	15	15	50
Total	25	25	25	25	100

Table of HSC Outcomes: Sport Lifestyle and Recreation

	inservation state of the style and Nederlation
1.1 1.2 1.3 1.4 1.5 1.6	applies the rules and conventions that relate to participation in a range of physical activities explains the relationship between physical activity, fitness and healthy lifestyle demonstrates ways to enhance safety in physical activity investigates and interprets the patterns of participation in sport and physical activity in Australia critically analyses the factors affecting lifestyle balance and their impact on health status describes administrative procedures that support successful performance outcomes
2.1 2.2 2.3 2.4 2.5	explains the principles of skill development and training analyses the fitness requirements of specific activities selects and participates in physical activities that meet individual needs, interests and abilities describes how societal influences impact on the nature of sport in Australia describes the relationship between anatomy, physiology and performance
3.1 3.2 3.3 3.4 3.5 3.6 3.7	selects appropriate strategies and tactics for success in a range of movement contexts designs programs that respond to performance needs measures and evaluates physical performance capacity composes, performs and appraises movement analyses personal health practices assesses and responds appropriately to emergency care situations analyses the impact of professionalism in sport
4.1 4.2 4.3 4.4 4.5	plans strategies to achieve performance goal demonstrates leadership skills and a capacity to work cooperatively in movement context makes strategic plans to overcome the barriers to personal and community health demonstrates competence and confidence in movement contexts recognises the skills and abilities required to adopt roles that support health, safety and physical activity

Textiles and Design

FACULTY AND SUBJECT NAME: TAS – Textiles and Design				2 UNIT	
Component	Task 1 Task 2 Task 3 Task 4			Task 4	Weighting
	Designing and Planning Presentation	Contemporary Designer Case Study	Project Development and Management Report	Trial HSC Examination	%
	Term 4, Week 8	Term 1, Week 6	Term 2, Week 8	Term 3, Weeks 5-6	
	Outcomes assessed	Outcomes assessed	Outcomes assessed	Outcomes assessed	
	H2.1, H2.3, H4.2	H3.1, H3.2, H4.1, H5.1	H1.1, H1.2, H2.2, H3.1, H4.2	H1.3, H3.1, H3.2, H4.1, H5.2, H6.1	
Knowledge and understanding of course content		15	5	30	50
Skills and knowledge in the design, manufacture and management of a major textiles project	20		30		50
Total %	20	15	35	30	100

Table of HSC Outcomes: Textiles and Design

HSC Course	A student: -
H1.1	critically analyses and explains the factors that have contributed to the design and manufacture of the Major Textiles Project
H1.2	designs a textile item/s that demonstrates an understanding of functional and aesthetic requirements
H1.3	identifies the principles of colouration for specific end-uses
H2.1	communicates design concepts and manufacturing specifications to both technical and non-technical audiences
H2.2	demonstrates proficiency in the manufacture of a textile item/s
H2.3	effectively manages the design and manufacture of a Major Textiles Project to completion
H3.1	explains the interrelationship between fabric, yarn and fibre properties
H3.2	develops knowledge and awareness of emerging textile technologies
H4.1	justifies the selection of fabric, yarn, fibre and fabric finishing techniques for specific end-uses
H4.2	selects and justifies manufacturing techniques, materials and equipment for a specific end-use
H5.1	investigates and describes aspects of marketing in the textile industry
H5.2	analyses and discusses the impact of current issues on the Australian textiles industry
H6.1	analyses the influence of historical, cultural and contemporary developments on textiles

Visual Arts

FACULTY AND SUBJECT NAME: CAPA – Visual Arts					2 UNIT
Component	Task 1	Task 2	Task 3	Task 4	Weighting
	Development of the Body of Work: Visual Arts Diary and works in progress	Extended Written Response	Resolving the Body of Work: Visual Arts Diary and submission of the Body of Work in final resolution	HSC Trial Examination	%
	Term 4, Week 9	Term 2, Week 6	Term 3, Week 4	Term 3, Weeks 5-6	
	Outcomes assessed H1, H2, H3, H4	Outcomes assessed H7, H8, H9, H10	Outcomes assessed H1, H2, H3, H4, H5	Outcomes assessed H7, H8, H9, H10	
Artmaking	20		30	,,,	50
Critical and Historical Study		30		20	50
Total	20	30	30	20	100

Table of HSC Outcomes: Visual Arts

HSC Course	A student: -	
H1	initiates and organises art marking practice that is sustained, reflective and adapted to suit particular conditions	
H2	applies their understanding of the relationships among the artist, artwork, world and audience through the making of a body of work	
Н3	demonstrates an understanding of the frames when working independently in the making of art	
H4	selects and develops subject matter and forms in particular ways as representations in art making	
H5	demonstrates conceptual strength in the production of a body of work that exhibits coherence and may be interpreted in a range of ways	
Н6	demonstrates technical accomplishment, refinement and sensitivity appropriate to the artistic intentions within a body of work	
H7	applies their understanding of practice in art criticism and a history	
Н8	applies their understanding of the relationships among the artist, artwork, world and audience	
Н9	demonstrates an understanding of how the frames provide for different orientations to critical and historical investigations of art	
H10	constructs a body of significant art histories, critical narratives and other documentary accounts of representation in the visual arts	

Visual Design

FACULTY AND SUBJECT NAME: CAPA – Visual Design (Non-ATAR)					
Component	Task 1	Task 2	Task 3	Task 4	Weighting
	Design work and Design journal submission	Design work in progress and Design journal submission	Design work and Design journal submission	Scaffolded Designer Study and Design work	%
	Term 4, Week 10	Term 1, Week 11	Term 2, Week 10	Term 3, Week 4	
	Outcomes	Outcomes	Outcomes	Outcomes	
	assessed	assessed	assessed	assessed	
	DM1, DM2, DM3,	DM1, DM2, DM3,	DM1, DM2, DM3,	CH1, CH2, CH3, CH4	
	DM4, DM5, DM6	DM4, DM5, DM6	DM4, DM5, DM6		
Artmaking	25	25	20		70
Critical and Historical Study				30	30
Totals	25	25	20	30	100

Table of HSC Outcomes: Visual Design

HSC Course	A student: -		
DM1	generates a characteristic style that is increasingly self-reflective in their design practice		
DM2	explores concepts of artist/designer, kinds of designed works, interpretations of the world and audience/consumer response in their making of designed works		
DM3	investigates different points of view in the making of designed works		
DM4	generates images and ideas as representations/simulations		
DM5	develops different techniques suited to artistic and design intentions in the making of a range of works		
DM6	takes into account issues of Work, Health and Safety in the making of a range of works		
CH1	generates in their critical and historical practice ways to interpret and explain design		
CH2	investigates the roles and relationships among art/design work, world and audience/consumer in critical and historical investigations		
CH3	distinguishes between different points of view, using the frames in their critical and historical investigations		
CH4	explores ways in which histories, narratives and other accounts can be built to explain practices and interests in the fields of design.		

SECTION VIII: EVALUATION

Orange High School continually evaluates policies and procedures to ensure compliance and fairness for all students. This will include ongoing monitoring of the following:

- ◆ The Assessment Program and Timeline
- ◆ The School Policy
- ◆ The workload of students and teachers.

Following such evaluation, this Policy may be modified, in order to allow for progressive refinement of the Assessment procedure.

The relevant **Deputy Principal** will lead the Policy Evaluation process with the school executive prior to the end of Term 3. The **Principal** will give the final approval of the assessment policy.

This policy was last evaluated and modified 14 August 2024.